



National

SCIENCE

Regenerative agriculture in Aotearoa New Zealand– research pathways to build science-based evidence and national narratives.

February 2021

Authors

Gwen Grelet ⁵⁵^{ISI}; **Sam Lang** ⁷³^{ISI}; Charles Merfield ⁸⁸; Nathaniel Calhoun ²⁶; Melissa Robson-Williams ⁵⁵; Abie Horrocks ³⁸; Alison Dewes ⁹³; Angela Clifford ³¹; Bryan Stevenson ⁵⁵; Caroline Saunders ⁵; Carolyn Lister ⁷²; Chris Perley ⁹²; Dave Maslen ⁹⁰; David Norton ⁹⁹; Diana Selbie ⁴; Donna Chan ⁹⁰; Edgar Burns ¹⁰¹; Erena Le Heron ⁴⁹; Erin Crampton ²⁴; Fiona Curran-Cournane ⁵⁸; Fiona Doolan-Noble ¹⁰⁰; Frank Griffin ¹⁰⁰; Hugh Good ¹⁸; Ina Pinxterhuis ²⁹; Jacqui Todd ⁷²; Jeff Su ⁶⁶; Jenni Vernon ⁵⁷; Jo Cavanagh ⁵⁵; Johannes Laubach ⁵⁵; John King ⁸²; Julia Jones ⁶⁸; Kate Orwin ⁵⁵; Kirstie MacMillan ³³; Maria Minor ⁵⁶; Mark Anderson ¹⁰⁶; Matt Buckley ⁴²; Matt Harcombe ⁷⁹; Matt McGlone ⁵⁵; Melanie Davidson ⁷²; Michelle Barry ²³; Mike Taitoko ⁹⁴; Miko Kirschbaum ⁵⁵, Mitchell Donovan ⁴; Nic Conland ⁸³; Nicky Stanley-Clarke ⁵⁶; Nicole Masters ⁴³; Nicole Schon ⁴; Norm Mason ⁵⁵; Pablo Gregorini ⁵¹; Paul Mudge ⁵⁵; Paul Tapsell ⁸⁴; Peter Bruce-Iri ⁶⁵; Peter Tait ⁵; Pierre Roudier ⁵⁵; Rachel Mellor, Richard Teague ⁸⁵; Rob Gregory ⁸¹; Robbie Price ⁵⁵; Robert Holdaway ⁵³; Robyn Dynes ⁴; Sandra Lavorel ⁵⁵; Sarah O'Connell ⁸⁶; Selai Letica ⁹⁷; Stella Belliss ⁵⁵; Stephen McNeill ⁵⁵; Steve Apfelbaum ¹⁰; Tim Driver ⁵; Trish Fraser ⁷²; Troy Baisden ¹⁰¹; Will Kerner ²³.

[™]Contact details: greletg@landcareresearch.co.nz; sam@quorumsense.org.nz

Reviewers and/or co-authors in the supporting documentation

Brent Clothier ⁷²; Chris Garland ¹⁷; Chris Phillips ⁵⁵; Clint Rissman ⁴⁸; Craig Anderson ⁷²; Dean Stronge ⁵⁵; Garth Harmsworth ⁵⁵; Iain Gordon¹⁴; John Saunders ⁵; Jules Matthews⁴³; Mike Beare ⁷²; Nick Kirk ⁵⁵; Pablo Borrelli ⁶⁹; Paul Smith ²; Pete Millard ⁵⁵; Racheal Bryant ⁵¹; Sam McNally ⁷²; Suzie Greenhalgh ⁵⁵; Tom Stephens ¹²; Warren King ⁴.

Research participants

Ailsa Robertson ⁴¹; Alexandra Orr ²⁷; Alison Stewart ³⁸; Allan Richardson ¹⁶; Ally Orr ²⁷; Andrew and Joanna Craw ⁷⁸; Andrew Bates ¹⁰³; Andrew Pitman ³⁸; Angela McFetridge ¹⁸; Angus Hogg ¹¹; Anna & Blair (Munta) Nelson ⁷⁸; Anna Campbell ¹; Ants Roberts ⁷⁵; Bev Trowbridge ⁶⁰; Blake Holgate ⁷⁴; Cathy Brown ³⁰; Clare Buchanan ⁶; Craig Pauling ²², ³¹, ⁶³; Craig Stephen, Craig Whiteside ¹¹; Dana Muir ²¹; Dave Lucock ⁸⁶; David Birkett ⁷³; Dean Martin ⁷³; Dean Williams ⁴⁰; Dion Fleeming, Don (Howie) Morrison ⁷⁸, Eric Watson ¹¹; Erica Van Reenan ³; Gerard Hickey ³⁶; Gill Naylor ⁷⁷; Graham Shepherd ¹⁹; Greg Barclay ⁸⁰; Hamish Bielski ⁷⁸; Hamish Marr ¹¹; Hazel Thomson ⁶²; Helen Moodie ²⁹; Hugh Ritchie ¹¹; Ian Dickie ⁹⁹; Ian Proudfoot ⁴⁷; Ivan Lawrie ³⁸; James Allen ³; James Milton ⁸⁹; Jamie Gordon

⁵⁴; Jarred Mair ⁵⁷; Jono Frew ⁷³; Joseph Watts ⁷¹; Judith Roper-Lindsay ⁴⁵; Juliet Ansell ¹⁰⁸; Karen Atkins ¹³; Karen Leov ³⁷; Katie Vickers ³⁴; Kerry Harmer ²⁵; Lance Gillespie ⁷³; Len Ibbotson ²³; Linda Matson ²⁰, Linda Townsend ⁸; Macaulay Jones ³⁵; Marcus Williams ⁹⁸; Mark Adams ⁷⁸; Martin Hoban ⁷⁸; Matt McEvedy ¹¹; Melissa Tripe ⁴⁶; Miah Smith ⁷³; Mike Porter ¹¹; Mondo Kopua ⁹⁵; Murray Doak ⁵⁷; Murray Hemi ⁵⁹; Nicola Morgan ³⁶; Nick Edgar ⁶⁷; Nick Gill ²⁰, Nick Hishon ⁷¹; Nick Hoskins ¹⁰⁴; Nick Pyke ⁵⁰; Nigel Greenwood ⁷³; Paul Dalziel ⁵¹; Paul McGill ⁷⁰; Penny Smart ⁶⁴; Rachel Short, Rennie Davidson ⁹; Rhys Roberts ⁶; Richard Holdaway ⁵³; Rob Simic ⁵²; Rod Oram ⁴⁴; Roger Dalrymple ¹⁰⁵; Roger Small, Ronny Groenteman ⁵⁵; Rory Grant ²⁰, Ross Hyland ¹⁵; Ross Johnson ¹¹, Sharleen Gargiulo ²⁷; Simon Osborne ⁷³; Simon White ¹¹; Stephen and Annabell Crawford ²⁸; Steve Bierema ¹¹; Stu Macauley ¹⁵; Sue Cumberworth ⁸⁶; Susan Kilsby ⁸; Tanya Rutan ²³; Tessa Chilala ⁶²; Tim Porter, Tom Fraser ³⁹; Tony Moore ³²; Trevor Cook ⁹⁶; Vicki Watson ⁸⁷; Wayne Allan ⁷; Wayne Langford ¹⁰⁷.

Acknowledgements:

The preparation of this white paper and supporting documentation was supported by the New Zealand National Science Challenge Our Land and Water, The NEXT Foundation, Manaaki Whenua – Landcare Research and the generous in-kind support of many organisations and individuals. We thank Dan Park ⁵⁵, Chris Phillips ⁵⁵, Cynthia Cripps ⁵⁵, and Ray Prebble ⁵⁵ for their help with the editing of the supporting documentation and this paper; Nicolette Faville ⁵⁵, Hazel Davies, Marion Millard-Grelet and NZM's graphics team for the infographics; along with Bill Kaye-Blake ⁶¹, Bruce Thorrold ²⁹ and Jan Hania ⁹¹ for constructive comments on earlier versions of this white paper. We also thank all the focus group participants who chose to remain anonymous.

Affiliations:

¹ Abacus Bio; ² Abron; ³ AgFirst; ⁴ AgResearch; ⁵ Agribusiness and Economics Research Unit (AERU), Lincoln University; ⁶ Align Farms; ⁷ Allan Agricultural; ⁸ ANZ Bank; ⁹ ANZCO Foods;

¹⁰ Applied Ecological Services; ¹¹ Arable farmer; ¹² ARC; ¹³ Atkins Ranch; ¹⁴ Australia National University; ¹⁵ Author; ¹⁶ Avalon Farming; ¹⁷ BakerAg; ¹⁸ B+LNZ; ¹⁹ BioAgriNomics; ²⁰ Viticulturist and/or orchardist; ²¹ BNZ; ²² Boffa Miskell; ²³ Bragato Research Institute; ²⁴ Calm The Farm;

²⁵ Castle Ridge Station; ²⁶ Code Innovation; ²⁷ Countdown; ²⁸ Dairy farmer; ²⁹ Dairy NZ; ³⁰ Dairy Women's Network; ³¹ Eat New Zealand; ³² Environment Canterbury; ³³ Farm to Farm; ³⁴ Farmlands; ³⁵ Federated Farmers; ³⁶ First Light; ³⁷ Fonterra; ³⁸ Foundation for Arable Research (FAR); ³⁹ Fraser pastoral; ⁴⁰ Global HQ; ⁴¹ Horticulture New Zealand; ⁴² Independent veterinarian; ⁴³ Integrity Soils; ⁴⁴ Journalist; ⁴⁵ JR-L Consulting; ⁴⁶ JTC Viticulture; ⁴⁷ KPMG; ⁴⁸ Land and Water Science; ⁴⁹ Le Heron Leigh Consulting Ltd; ⁵⁰ Leftfield Innovation; ⁵¹ Lincoln University; ⁵² Little Beauties; ⁵³ Lowlands Wines;

⁵⁴ Macfarlane Rural Business; ⁵⁵ Manaaki Whenua - Landcare Research; ⁵⁶ Massey University;

⁵⁷ Ministry for Primary Industries; ⁵⁸ Ministry for the Environment ; ⁵⁹ Miraka; ⁶⁰ Muriwai Valley Farm; ⁶¹ National Science Challenge Our Land and Water; ⁶² New Zealand Wine; ⁶³ Ngāi Tahu;

⁶⁴ Northland Regional Council; ⁶⁵ NorthTec, Tai Tokerau Wānanga; ⁶⁶ nRhythm; ⁶⁷ NZ Landcare Trust;
 ⁶⁸ NZX; ⁶⁹ OVIS21; ⁷⁰ Pāmu; ⁷¹ PGG Wrightson; ⁷² Plant & Food Research; ⁷³ Quorum Sense;

⁷⁴ Rabobank; ⁷⁵ Ravensdown; ⁷⁶ Rural professional; ⁷⁷ Rural Women; ⁷⁸ Sheep & beef farmer;

⁷⁹ Silverfern Farms; ⁸⁰ Soil Connection; ⁸¹ SPCA; ⁸² Succession; ⁸³ Taiao NRM; ⁸⁴ Takarangi Research;
 ⁸⁵ Texas A&M AgriLife Research; ⁸⁶ The AgriBusiness Group; ⁸⁷ The Aotearoa Circle; ⁸⁸ The BHU Future Farming Center; ⁸⁹ The Milton Vineyard; ⁹⁰ The New Zealand Merino Company; ⁹¹ The NEXT Foundation; ⁹² Thoughtscapes; ⁹³ Tipu Whenua; ⁹⁴ Toha Foundry; ⁹⁵ Tohu Wines; ⁹⁶ Totally Vets;

⁹⁷ oRangaHau;
 ⁹⁸ Unitec;
 ⁹⁹ University of Canterbury;
 ¹⁰⁰ University of Otago;
 ¹⁰¹ University;
 ¹⁰³ Vetlife;
 ¹⁰⁴ Vine Managers;
 ¹⁰⁵ Waitatapia Station;
 ¹⁰⁶ Westridge Farm;
 ¹⁰⁷ YOLO farmer, GoAhead Farms;
 ¹⁰⁸ Zespri.







Contents

E	kecutive	e summary	1
In	troduct	tion	4
1	Wha	t is regenerative agriculture in Aotearoa New Zealand?	7
	1a	An introduction to regenerative agriculture	7
	1b	Te ao Māori and regenerative agriculture: tangata ahu whenua (nurturing our	
	landsca	pes)	8
	1c	Consultation with representatives of four major NZ agricultural sectors to determine	•
	-	ative farming outcomes	
	1d	Principles of RA in NZ	. 13
	1e	A step towards understanding RA in NZ: to what extent are current farming systems	16
		ing regenerative outcomes?	
_	1f	NZ's unique context	. 23
2		t do people want to know about RA in NZ and what research do they	20
re	equest?		
	2a	Needs analysis across NZ's wider agri-food system	
	2b	Needs analysis by agricultural sector: insight into priority research topics for the arable	
	-	neep & beef, and viticulture sectors	. 30
	2c practitic	Needs analysis for RA practitioners: what scientific research is called forth by RA oners in NZ?	32
3	-	t are the knowledge gaps for RA in NZ and what scientific metrics are	
			34
4		earch designs	
	4a	Urgency, relevance, impact and legitimacy/credibility	
	4b	Lessons from overseas research in RA	
	4c	Different approaches to transdisciplinary research in the context of RA	. 38
5	Reco	ommendations for RA research	41
	5a	Research topics	.41
	5b	Research designs/methods	.41
	5c	Research that supports system change	. 42
	5d	Concluding recommendations	. 43
6	Refe	rences	44
7	App	endix 1: Te Reo Māori glossary	55

Executive summary

CONTEXT:

- Regenerative agriculture (RA) is proposed as a solution to reverse climate change, biodiversity loss, declining water quality and health of freshwater ecosystems, wellbeing crisis in rural and farming communities and food system dysfunctions. RA may also open overseas premium and niche markets. However, there is a lack of clarity about what RA actually is, scepticism about its claimed benefits, and uncertainty as to whether the concept is even relevant to Aotearoa New Zealand (NZ).
- This white paper is the result of an intensive collaboration and consultation during June to November 2020. More than 70 NZ-based organisations and 200 people participated, collaborators including farmers and growers, researchers, private consultants, industry levy bodies, banks, retailers, not-for-profit organisations, overseas researchers and educators.
- The research underpinning this paper aimed to: (1) better understand what RA means for NZ and (2) develop a scientific framework for guiding RA research in NZ. It involved qualitative and quantitative online surveys, focus groups and literature/website searches, and focused primarily on what happens within the farmgate.
- Te ao Māori the Māori worldview is aligned to and important in the context of RA. However, whakapapa and mātauranga constitute a uniquely Māori knowledge system that is held by experts and collectively enacted by tangata whenua. From our discussions with Maori practitioners and researchers, it is clear that cultural concepts must remain grounded in te ao Māori and be guided by tikanga to ensure their integrity, including in their businesses. For tangata and whenua to benefit collectively from system transformation such as the one proposed by RA protagonists, an overview and insight into the diversity of Māori knowledge and practices for food and fibre production is needed first and also needs to be guided by tikanga. Tangata whenua and their diversity of enterprises cannot meaningfully engage in a conversation about linkages with RA until the time, space and resource for collective thinking has taken place. This work needs to be undertaken in the first instance by Māori experts and practitioners and is currently underway elsewhere.

FINDINGS:

- A small group of NZ RA farmers and practitioners, considered to be leading innovators by their community, informed the development of 11 principles for RA within the farmgate: (1) The farm is a living system; (2) Make context-specific decisions; (3) Question everything; (4) Learn together; (5) Failure is part of the journey; (6) Open and flexible toolbox; (7) Plan for what you want; start with what you have; (8) Maximise photosynthesis (year-round); (9) Minimise disturbance; (10) Harness diversity; (11) Manage livestock strategically. Collectively these principles embody a 'regenerative mindset', focus on attitudes and behaviours important for working with complex living systems, and provide targeted guidance on farm systems and practices.
- Discussions about "regenerative farming systems" with representatives from four NZ agricultural sectors (dairy, sheep & beef, arable, viticulture) focused on aspects such as social wellbeing, soils, integrated circular systems and marketability of regenerative produce. The top sought-after outcomes included achieving pride in farming, decisions based on long-term outcomes, increasing profitability and financial expertise rather than merely increasing production, continuous learning and positioning NZ as a world leader in RA.
- Our high-level review highlighted that the NZ agricultural sector is performing well and demonstrating leadership in some respects but with regard to water, soils, and native biodiversity, agricultural activities are contributing to NZ environmental and social challenges. Parts of the country are ill-equipped to cope with predicted frequent/intense drought and flooding. Such challenges will likely need to be addressed if NZ is to claim to deliver "regeneratively-produced" food and fibre.

- There is no hard and fast distinction between mainstream and RA systems and practices. There is instead a continuum of practices with significant overlap between mainstream and RA. However, some practices commonly employed by RA practitioners in NZ are RA-specific and some mainstream practices are inconsistent with RA principles.
- Various biophysical aspects of NZ are highlighted that sets it apart from other countries: its carbon-rich soils, the extreme contrast between NZ native biodiversity and the species supporting its agriculture, and its high propensity to soil erosion. NZ should evolve its own RA narrative based as much on soil carbon retention as on its increase and functionality, elimination of sediment losses, and the development of its RA farming systems to foster both 'total' and native biodiversity. Examination of domestic and overseas consumers' preferences and their willingness to pay extra for specific environmental outcomes suggest RA could increase the export value/overseas marketability of NZ food and fibre produce.
- Research needs are varied. Representatives of four NZ major ag sectors are asking for research on how RA impacts (1) Freshwater outcomes; (2) Food quality and safety; (3) Farmer empowerment and mindset; (4) Long-term viability of whole systems; (5) Animal welfare; (6) On-farm all taxa (total) biodiversity; and (7) Soil carbon. They also asked researchers to assess how RA might increase (8) resilience; (9) accountability in our food systems and (10) access to premium/niche markets. In addition to the above, RA practitioners highlight the need for scientific studies on how RA affects (11) soil health; (12) profitability and production; and (13) whole-of-system environment, social and economic outcomes at farm-scale. Finally, professionals in the wider agri-food system further want (14) data to de-risk investment and transition to RA; (15) 'conventional-style' practice guides for RA, customised for different sectors and NZ contexts; (16) an understanding of the 'RA continuum" and (17) clarity around the need for a definition/certification for RA (or the lack thereof).
- A consortium of 50+ scientists and independent experts examined the claims made by RA protagonists to highlight key knowledge gaps for RA in NZ and to propose sets of indicators and experimental approaches suitable to close these gaps. Topics addressed were: farmers' wellbeing; RA economics and marketability; productivity; produce quality and safety; animal welfare; reduction of greenhouse gas emissions; soil health; resilience to extreme weather events; freshwater outcomes; biodiversity; adaptation to global change; and an integrated one whenua one health framework.

RECOMMENDATIONS FOR RA RESEARCH:

We recommend that RA research be designed to not only test and/or explain RA claims, but also to inform/support the transformation of NZ's agriculture and food system, enabling direct data-based feedback between scientists, producers and consumers, which can in turn inform NZ's own RA narrative. To achieve this, we recommend that:

- In relevant contexts, mātauranga Māori-led research approaches be prioritised.
- RA research be focused on (i) established RA farms, that have been successfully managed under RA principles for multiple years and (ii) transition case-studies, which should whenever possible be located where the most gains can be made from RA, should its claims be proven true.
- Suitable experimental approaches:
 - ➤ To investigate biophysical attributes: (i) pairwise comparative approaches with sufficient replication, (ii) large-scale time-series (preferentially 5+ years) across a network of unpaired sites following adequate baselining of both control and RA sites; .
 - To investigate socio-economic attributes: large representative samples of population or businesses for the investigation of socio-economic attributes using large-scale methods (e.g. surveys), or smaller, carefully selected, representative exemplars of individuals or businesses when using other methods (e.g. interviews)
- Farm system research can be used to assess the impact of RA on farm-level productivity and resource use, and to understand the impact of individual RA practices in the context of a whole system management change.

- Life cycle analyses (not covered in this paper) are essential to assess farm carbon and greenhouse gas footprints.
- Economic assessments offer limited insight if they do not account for increase or decrease in natural capital (e.g. using natural capital valuation/true cost accounting).
- Many outcomes (e.g. biodiversity, freshwater health, food quality, some economic outcomes) can be assessed by combining farmer-led data capture and remote/proximal sensing with scientists-led in-field measurements and modelling/machine learning to ground-truth and increase accuracy and precision of sensing technologies. This in turn can be used to (i) create a direct data-based feedback loops between farmers/growers, scientists, and consumers and (ii) contribute to a national effort on environmental monitoring.
- RA research projects need to (i) collectively maximise synergy and complementarity of topics and methodologies, (ii) include a combination of benchmarked metrics of significance to producers (RA and others) and scientists.

PERSPECTIVES AND OPPORTUNITIES:

The success and impact of RA research on the NZ agri-food system can be accelerated by it being undertaken in an adaptive, transparent and agile manner in genuine partnership with iwi, successful RA practitioners and the wider farming community, industry and decision makers, scientists, and representatives of market/brands – to enable the rapid uptake of research findings by both consumers and producers, and inform NZ's own RA narratives.

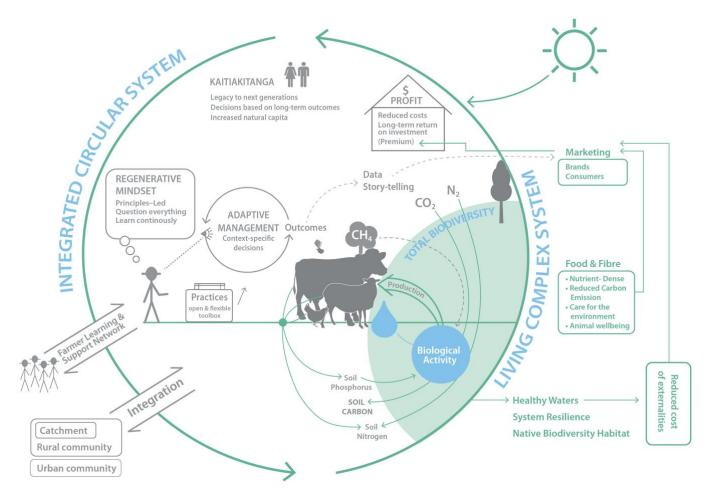



Figure A. A western science view of a regenerative farming system in New Zealand. *Infographics artwork by Marion Millard-Grelet and Nicolette Faville.*

Introduction



https://mackaycartoons.net/2020/03/18/wednesday-march-11-2020/ (with permission).

By 2050, our planet will need to feed close to 10 billion people. **It is vital that we transform our agricultural and food systems so they work with and not against nature**. This is the only way to ensure people everywhere have access to a healthy and nutritious diet. (Inger Andersen, Executive Director, UN Environment Programme)

This is the context for the debates on 'regenerative farming' or 'regenerative agriculture' (RA). Its proponents claim that RA can reverse climate change and lessen or even mitigate the environmental impacts arising from food production while delivering social and economic benefits. Its critics question these claims and point to the lack of scientific evidence.

On a wider scale, many see in RA the potential for a much-needed transformation of the global agrifood system. RA is attracting increasing interest, both internationally and in Aotearoa New Zealand (NZ) – from producers, retailers, researchers, consumers, the financial sector, impact investors, social and green entrepreneurs, as well as from politicians and the media ^{51; 57; 79; 122; 125; 134; 153; 162; 173}. So, what is RA? Which aspects have substance and which are just hype? And how relevant is it to NZ?

This white paper presents information and perspectives on what being regenerative might mean for NZ farming systems and highlights a possible pathway for building scientific evidence on RA that is relevant to NZ.

In NZ there is a groundswell of farmers transitioning to RA e.g., ^{5; 105}. Many see RA as a solution for some of NZ's most acute environmental and societal challenges, such as the declining health of our waterways, the widespread loss of topsoil, the increasing threats from more frequent and severe droughts, and the pervasive wellbeing crisis of rural farming communities.

RA may also offer opportunities to secure overseas premiums and to niche markets. These aspirations are also reflected at a national level, including the NZ Primary Sector Council's 'Fit for a Better World' vision and strategy, in which developing a 'regenerative mindset' underpins calls for change and futureproofing of food and fibre production

RA is a global, grassroots, farmer-driven movement founded on an ecological paradigm addressing failings in our current global food system. The RA movement acknowledges that farmers can become part of the solution to mitigate or reverse the negative environmental impacts of our current food production systems.

However, RA is much more than a system of farming: it is a mindset that questions the status quo ¹⁷⁸, and instead of becoming defeatist sees opportunities for different ways of living, working and farming ^{85; 105}. RA aligns with growing worldwide societal and consumer demands for safer, healthier, environmentally sound food systems, and engages in innovative processing and marketing.

Some argue that NZ farming systems are already regenerative, and do not see an urgent need for a change in the way NZ farmers manage their farms ^{6; 29; 41; 59 and other articles in this issue; 146; 161}. They are also concerned about the unintended consequences that RA might trigger. So, there are divergent views about RA in NZ. At one extreme some are calling for transformation ^{12; 51; 79; 153; 162; 173}, while others claim that many of the negative environmental impacts of farming are the consequences of practices not employed in NZ (e.g. broad-acre monoculture, and large-scale feedlots) ¹⁰¹. Therefore, any examination of what it means to be regenerative needs to include multiple perspectives and actors.

This paper represents the collaboration of over 200 people from a wide range of research institutions, the private sector, government departments, finance, farming communities, agricultural levy bodies, and large corporates, as well as marketers and retailers ⁵⁴.

We don't offer a definition of RA for two reasons: the benefits of defining RA are disputed (as we subsequently discuss), and in NZ any such definition would need to be anchored in te ao Māori, the Māori worldview, and the goals, visions, priorities and aspirations of whānau, hapū, iwi and Māori corporations for how kai (food) is produced, and how whenua (land), wai (water), and rangi (sky) interact with tangata (people). While the potential relationship between te ao Māori and RA is acknowledged here ⁹⁵, it is not explored in detail. Māori agribusinesses, landowners, and tangata whenua generally (the Māori people of NZ) need more time to determine their goals and priorities. There are currently ongoing Māori-led conversations e.g., ^{3; 62; 68; 176}.

A collaborative approach with multiple perspectives also applies to the task of building scientific evidence for RA. RA has polarised the scientific community in NZ and elsewhere. There is a plethora of peer-reviewed studies on individual RA practices investigated in isolation, but only a few scientific studies reporting outcomes from RA *systems*, and these are mostly overseas studies. While some technical experts and researchers see RA as an opportunity to advance socio-ecological knowledge and improve NZ's productive landscapes, others argue that the gains seen overseas will not translate to NZ due to its distinctive features, such as younger, carbon-rich soils and world-leading farming systems. Both perspectives need to be included in future RA research.

The anecdotal evidence for the benefits of RA in NZ is rapidly growing. RA farmers are recording their observations and communicating them to other farmers via social media and on-the-ground, farmerled events. However, these observations, processes and reported benefits have not been tested by researchers. This creates tension between farmers and scientists, adding to the systemic decoupling of the NZ science system from the extensive knowledge base of NZ farming communities. This the unfortunate result of a three-decade legacy of public fund withdrawal (see ^{19; 171}), which, despite current government reinvestment in extension services, continues today.

We have designed the research and consultation work underpinning this white paper with all of the above in mind. We have included representation of a wide range of attitudes towards science, scientific institutions and farming systems of NZ, and we hope the recommendations for building scientific evidence will satisfy all parties with an interest in RA.

We start by examining what RA is, and what 'regenerative' might mean for NZ farming systems. Although we don't provide a NZ definition for RA, we do offer an insight into what outcomes are important, and the principles and practices being implemented by some leading RA practitioners in NZ. We also examine what distinguishes NZ from the overseas countries leading the global RA movement. In doing so, we point towards areas where NZ could evolve its own narratives of RA.

We then provide an insight into the RA research needs that are specific to NZ. We consulted or collaborated with influential key actors in the NZ primary sector – a small but representative group of people involved in each of the four main NZ agricultural sectors – and took into account research needs expressed by the RA farming community. We also summarise the in-depth exploration of key RA knowledge gaps identified by researchers and technical experts.

Finally, we provide a high-level summary of the most relevant research designs for building the scientific evidence on RA in NZ.

While we have endeavoured to be as inclusive and holistic as possible, we acknowledge that the work carried out to inform the writing of this paper was limited in scope due to limited timeframe, the limited resources available, and the project coinciding with national disruptions related to Covid-19. Our approach has delivered many lessons, which are embodied in the research designs suggested in this paper.

1 What is regenerative agriculture in Aotearoa New Zealand?

An overview of the definitions of 'regenerative agriculture' (229 journal articles and 25 practitioner websites) showed that they are mostly based on processes, outcomes, or both ¹²⁵. Users should hence "define it comprehensively for their own purpose and context" ¹²⁵. Here we don't define RA, but rather examine, from different perspectives, what it might mean for NZ.

1a An introduction to regenerative agriculture

We start by acknowledging the history and whakapapa of RA – the other movements and traditions that have inspired and energised it ¹¹¹. In 1979 Medard Gabel made the first written reference to "regenerative agriculture". In 1983 Robert D. Rodale, son of the founder of the Rodale Institute in the USA, led the creation of the Regenerative Agriculture Association. The Rodale Institute remains a key organic research and extension organisation, promoting the concept of RA as "regenerative organic agriculture". RA has, from the early 1980s, been recognised as one of the alternative sustainable agricultures ^{21; 47}. Until recently Rodale was alone among the organic agriculture associations in adopting the term 'regenerative', but a growing number of organic groups are using both terms, possibly to maintain their visibility and relevance.

The term 'regenerative agriculture' is sometimes used as equivalent to 'sustainable agriculture', while including concepts akin to 'restoration ecology'. As such, it denotes a range of farming systems aiming to reverse the harm caused by intensive agriculture and continuously improve the farm system. Some RA proponents avoid the use of 'sustainability', pointing out that some systems can be sustained at a degraded level. But for the proponents of sustainable agriculture, the idea that this may imply 'maintaining in a degraded state' is nonsense.

For example, the new (April 2020) EU taxonomy for sustainable activities requires farms to "do no harm" for each aspect of environmental sustainability included in the taxonomy *and* to significantly progress one aspect ². However, the taxonomy does not encompass the concept of 'continuous improvement' that is inherent in RA. One of RA's distinguishing features is the holistic pursuit of continuous improvement, not only on environmental but also on social, economic, and cultural outcomes, both within and beyond the farm gate. It thereby strives to positively influence agri-food and politico-social systems ^{30; 125; 152}.

While RA is informed by the many predecessors of alternative agricultures, unlike them it does not preclude any particular practice if it is needed to facilitate the transition of the agroecosystem to a state of increased health. In other words, the means are less important than achieving the ends. Therefore, a defining attribute of RA is that it is 'outcomes-focused' (Figure 1).

The current level of development of RA is comparable to that of organic agriculture in the 1940s: "a loose but coalescing group of like-minded people, mostly farmers and growers", when "the first formal associations are starting to be formed and the message is spreading globally." ¹¹⁰. RA is building a slightly different hierarchy of values in that it is outcome-focused and strives to continuously improve. In Aotearoa and elsewhere RA is still evolving, and this contributes to its vibrancy and, for some, its appeal. But it can be difficult to grasp because it lacks a crystal-clear definition ¹⁵².

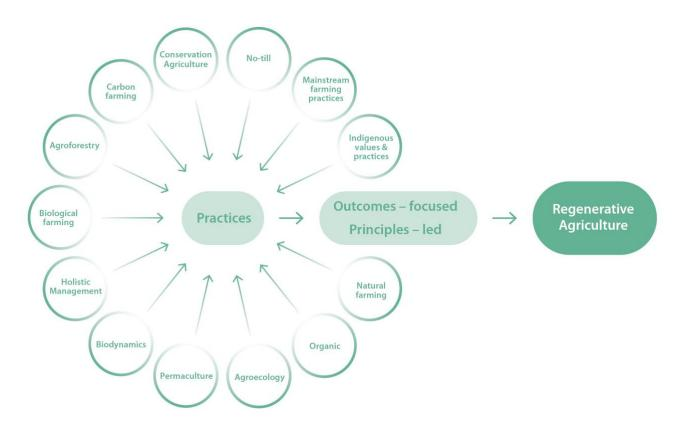


Figure 1. Regenerative agriculture draws upon many alternative agricultures and is outcome-focused and principles-led (see section 1d).

1b Te ao Māori and regenerative agriculture: tangata ahu whenua (nurturing our landscapes) ⁹⁵

In te ao Māori, the universe and our world, including humanity, extend back hundreds of generations through a series of genealogical webs to the time of enlightenment (te ao mārama). This genealogical sequence (whakapapa) relates humanity to the natural world ⁵⁶. Based on this relational understanding, the wellbeing of humanity is reciprocally bound to the viability and vitality of the natural world. To ensure our collective wellbeing, cultural experts (e.g. tohunga, kaitiaki, rangatira) use deeply encoded systems of mātauranga, tikanga and kawa to guide tangata whenua as kaitiaki or caretakers of this balance in their tribal territories ¹⁰⁹.

For a range of reasons linked to a settler agenda (see ^{180 for context}), the ability of tangata whenua to listen to the land, read the signals in the world around them, and enact their responsibilities as kaitiakitanga has diminished ^{63; 74; 75}. However, a rekindling of whakapapa, mātauranga and tikanga is occurring across social, cultural, environmental, and economic platforms.

Te ao Māori bases enterprise and trade decision-making on relationships and values (e.g. kaupapa Māori outcomes, ⁹, and balances profitability and asset growth with the reconnection of its peoples and revitalisation of ancestral landscapes ^{9; 63; 75; 76}. While there is diversity in the application of customary values and principles according to enterprise type, scale, governance maturity, capability, and capacity ⁶⁵, Māori entities (MEs), underpinned by whakapapa and customary values, share several common characteristics:

- diversified portfolios, to spread risk, manage complex system interdependencies, and achieve holistic outcomes
- holistic and intergenerational decision-making building multiple capitals for short, mid- and long-term benefits

- multi-purpose landscapes, including cultural and environmental relationships and exchanges with landscapes alongside economic and aesthetic/social aspects
- collectivisation by smaller MEs to achieve economies of scale and aligned outcomes.

While a relational world view is pervasive in MEs, what tikanga-led practice 'looks like,' and the impacts of such practices, particularly at scale, is poorly known. In the agri-food and fibre sector, tikanga-led practices have been maintained over the past decade by a core of small- and medium-scale verified hua parakore and te waka kai ora – Māori organics practitioners and producers ^{24; 64-66}. They differ from US-based models of organics and RA in that they are free of GMO and synthetic inputs, which, from a te ao Māori perspective, disrupt the vitality of the natural world.

Te ao farming and gardening practices strengthen the relationships between tangata and whenua through methods and materials suited to a particular place and cultural narrative, rather than a particular system. Community and local-scale kai māra (gardens/orchards) have proliferated recently ⁶⁵. These community-led initiatives, as well as tertiary-level courses offering customary practice and management qualifications ^{40; 165}, are helping to reinstitute whakapapa and pass on the mātauranga and tikanga on customary crops (e.g. kūmara and taro), as well as heirloom species (vegetables and fruits).

An emerging group of large and medium MEs scaled for large export markets are exploring ways to embed tikanga-led practices into their farms, orchards, and forests. These are some of the 'next steps' for many MEs in enacting duties as kaitiaki. While alternative agricultural systems may offer tangata whenua some tools and practices to achieve more holistic outcomes, they do not address the deep cultural and relational shifts needed for Māori collective wellbeing. To know what authentic, tikanga-led practice 'looks like,' it is important that sharing unique on-farm practice empowers tangata whenua to be the owners of their unique and shared knowledge.

Overall, the diversity of farming practices is contributing to a rekindling and growing knowledge about what tikanga-led practice can look like in different places, scales and contexts. The systems and practices arising will be unique to Māori entities. To engage with emerging systems such as RA, and to establish a collective understanding of tikanga-led practice, Māori entities and tangata whenua will require the resources and time to consolidate a diverse, often invisible, landscape of activities. Te ao Māori enterprises led by whakapapa and customary knowledges are an opportunity to rethink norms underpinning food and fibre systems in NZ⁶³.

1c Consultation with representatives of four major NZ agricultural sectors to determine regenerative farming outcomes

We consulted with sector working groups, including 60 participants from the arable (17), dairy (15), sheep & beef (20), and viticulture (9) sectors ⁵⁵. These groups spanned the continuum of professions engaged in those sectors – from farmers to financiers (banking), to scientists, consultants and retailers (supermarkets). They represented a diverse array of perspectives, particularly with regard to RA. Tangata whenua were not well represented from these groups, but separate initiatives, inquiring into what 'regenerative' outcomes might look like in tikanga-led agricultural initiatives, are being led by Māori for Māori, as explained in section 1b. We used a range of approaches to gather participants; thoughts/opinions on regenerative farming systems. Those approaches and resulting findings are described in the following sections.

Most popular topics

Our first approach was to solicit and analyse written and oral perspectives from each participant on their opinion about "what makes farming systems regenerative". We asked participants to answer questions such as: "What does a regenerative farming system look like to you for a given outcome? What should a farming system achieve or deliver in your opinion for it to be regenerative in this particular aspect?" When participants did not know what RA is, they were invited to base their answers on what the word "regenerative" meant to them. We then coded their answers according to major themes. Figure 2 shows what themes were most frequently discussed (note that a controversial theme can register just as high on this list as those representing consensus.) Table 1 provides a summary of the topics included in each theme.

Social wellbeing was a particularly frequent theme, demonstrating RA's tendency to ask broad questions about wider systems rather than focusing narrowly on input/output/practice. Soils were the second-most-discussed theme, further emphasising the focus of RA on soil health ¹⁵².

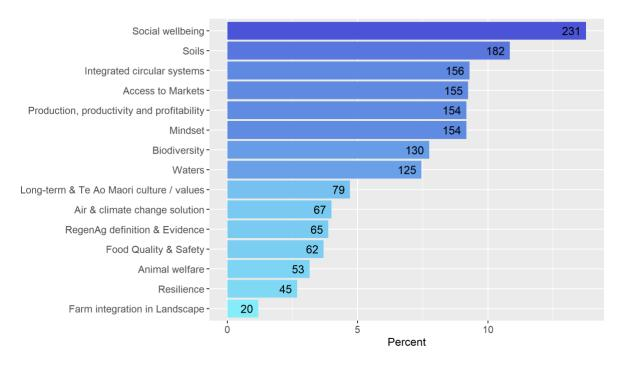


Figure 2. The number of times conversations were coded to each of 15 themes (n = 1,671).

There were 60 participants in total, drawn from four different agricultural sectors (arable, dairy, sheep & beef, and viticulture). The number of times each theme was coded also relates to its universality across the four sectors. *In: Grelet GA, Robson-Williams M et al. 2021*⁵⁵

Table 1. Summary of the topics included in the 15 major themes discussed by participants of our four sector working groups. *In: Grelet GA, Robson-Williams M et al. 2021*⁵⁵

Theme	Examples of participant descriptions of regenerative outcomes
Social wellbeing	Good physical and mental health of farmers and employees. Enjoyment and fulfilment from work. Healthy food. Thriving rural communities and jobs. Urban and rural communities engaged with farming. Consumers connected to food.
Soils	Improved soil physical health e.g. improved structure, organic matter levels, water holding capacity rooting depth, and decreased compaction and soil disturbance and erosion. Improved soil chemical health, increased soil C, Total N, and increased nutrient cycling. Improved biological health e.g. increased biological activity, more worms, more fungi. Increased soil resilience to floods and drought, relationship of soil health with biodiversity, plant function and animal function.
Integrated, circular systems	Farms managed as a system, recognising interconnections between on farm practices and ecosystem health, and dependencies between environmental, animal, social, cultural and economic dimensions. Tight nutrient cycles resulting in fewer nutrient inputs and losses and reducing imported and non-renewable inputs. The stocking intensity of the farm is no more than can be supported from the surrounding area all year around. Organic matter recycling, e.g. through composting and farm wastes reconceived as resources e.g. for organic matter, nutrients, energy. Mixed systems, such as animals integrated into crop or vineyard.
Access to markets	Greater emphasis on local - Local customers, profits kept local, supporting local communities and businesses. NZ regenerative agriculture has a strong brand, a compelling and evidenced story and NZers are proud of the way the food and fibre is produced. Regenerative produce should command a premium. Payments received for other values/services produced on farm, such as ecosystems services and carbon sequestration. High trust relationship with financial sector and financial sector valuing multiple values, not just economic. Some participants highlighted a tension between producing a premium product and ethos of healthy food being available to all. Other participants questioned whether regenerative principles should underpin all of NZ agriculture, or just certified 'regenerative' farms.
Productivity and profitability	Whole of system productivity measures used. Less impact for unit of yield. Profitable while internalising externalities and paying living wage and maintaining good conditions for employees. Businesses are not just for profit, and profitability is balanced with quality of life. Profits shared at all stages of the value chain. Businesses moving away from commodity markets. Multiple sources of income. Financial freedom to experiment.
Mindset	Work with nature for holistic outcomes, not trying to control nature and not just for production. Proud and happy to be a regenerative farmer. Curious, open-minded, experimental with a drive toward continual improvement underpinned by learning and adaptation. Confident to take responsibility for the farm's impacts, to make decisions for now and the future, and with a sense of empowerment. Collaborative with peers and connected to community. Observed desired shift in mindset towards regenerative agriculture, where farming expertise is valued, and there is a high trust relationship between farmers and regulators that also allows for experimentation.
Biodiversity	All parts of the faming environment are biodiverse, for example, microbial, insects, plants, birds, genetic, and in soils. Taonga species and native biodiversity are protected. There is structural and functional biodiversity. Regenerative farmers consider biodiversity beyond the farm boundaries and support biodiversity at landscape and ecosystem scales. Diversity considered more generally such as moving from monocultures to polycultures and strategic use of trees in the landscape.
Waters	Reduced contaminant loss from farm. Planting critical source areas and gullies. Improved water quality and ecological health in waterways. Stock out of waterways and improved wintering of stock. More efficient use of water on farm.
Long-term and te ao Māori culture/values	Long-term outcomes inform planning and goal setting. Future needs recognised and accounted for. Next generations have a connection with the land. Next generations want to farm and can farm profitably. Farming for environmental outcomes. Stewardship demonstrated to the public. Improved mauri of the land and water. Respect for cultural values and those values protected. Taonga acknowledged and protected.
Air and climate change solutions	Improved air quality. Reduced greenhouse gas emissions. Reduced methane emissions through grazing practices and reduced animal N intake. Sequestration and deep storage of carbon in soils. Measuring and monitoring in place.
RA definition and evidence	Regenerative farming claims need to be verified and practices audited. Outcome measures as opposed to input measures suggested as a way to build evidence but allowing flexibility in practice. Ongoing monitoring and evaluation processes in place. Differing views on how to define regenerative agriculture from black and white definition that is easy to certify and provide the evidence needed to secure a premium, through to continuous improvement nature of regenerative agriculture means that the definition should be more about the journey, or the trend. How do we know at what point on the journey we become regenerative? Outcome measures as opposed to input measures suggested as a way to build evidence but allowing flexibility in practice. Some arable farmers noted that going fully regenerative is more difficult for arable systems, and that pastoral systems may have more to gain from regenerative practices.
Food quality and safety	High quality, verifiably nutrient-dense foods. Reduced or no chemical usage, leading to verifiably residue-free foods. Although participants from all sectors thought reduced chemical usage was an important outcome of regenerative farming, some in the arable and viticulture sectors indicated the challenges of managing resistance and producing clean seed lines without agrochemicals and suggested that the emphasis should be on different inputs not no inputs, such as exploration of alternatives to chemical biocides.
Animal welfare	Year-round high standards of animal health and welfare, including good nutrition, good husbandry, good disease surveillance, resulting in reduced disease and mortality rates. "Not pushing animals so hard". Diverse swards used provide the opportunity for stock to "self-medicate". Decreased need for chemical and therapeutic treatments as health and welfare increase.
Resilience	Ecological and economic resilience. Ability to deal with change, especially systems and crops that can cope with extreme weather. Resilience is considered not only at an individual farm level but at multiple farm level.
Farm integration in landscape	Farming in the context of the landscape, such as planting out Critical Source Areas and fragile land, maintaining ecological corridors or regenerating natural landscape functions. Integrated catchment management with others' farms and catchment communities. Collective management of landscape scale concerns such as cross-contamination of clean seed lines from biodiverse cover crop mixes.

Most important topics, and statements participants agreed with most

Our second approach was to ask participants to either rate the importance of the 'regenerative' outcomes they had previously discussed, or to indicate their opinion on the veracity of particular statements about some of these outcomes ⁵⁵. We used Likert scale surveys ⁹⁶ with an even number of choices ⁵⁸.

We focused the surveys on outcomes relating to soil health, social wellbeing, mindset, the financial success of farming businesses and the marketability of regenerative farm produce. Approximately 80 questions were included. To obtain data on importance ratings, participants were asked to rate the importance of particular outcomes with four possible answers: 1 (not so important), 2 (quite important), 3, (very important) or 4 (extremely important). To gain insights on participants' opinions about the marketability of NZ's regenerative produce, we asked the participants to rate the veracity of approximately 20 statements derived from earlier conversations about access to markets (see Figure 2 and Table 1). Participants were asked to choose between the following four answers: 1 (not true), 2 (unsure), 3 (possibly) and 4 (yep, I agree).

Figure 3 presents a highlight of the most contrasted or interesting answering patterns. The answers for the full set of questions are provided in the full study report ⁵⁵. Pride in farming (but not necessarily joy in farming), making decisions based on outcomes sought in the long term, increased profitability and financial expertise (as opposed to increased production), continuous learning (but not necessarily acknowledging farmers' expertise) and positioning NZ as a world leader in RA were collectively the highest rated outcomes. The aspiration to become a world leader in RA whilst suggesting NZ farming systems are not yet 'regenerative' represents a willingness to create rapid and meaningful change. Additional answers (not shown here) shows that participants valued long-term over short-term returns ⁵⁵.

As regards social wellbeing, farmer empowerment and community support are significant. Aspirational and attitudinal aspects of farmer behaviour/belief were ranked higher than operational matters. Soil priorities related to soil structure, function (carbon and microbes) and water capture/retention, more so than carbon sequestration (data not shown).

Lastly, our data highlighted differences in perceptions about the certification or verification of regenerative produce: participants from all but viticulture (data not shown) believed verification was unnecessary, because story-telling works well. However, they thought science-based verification is possible and is needed for traceability.

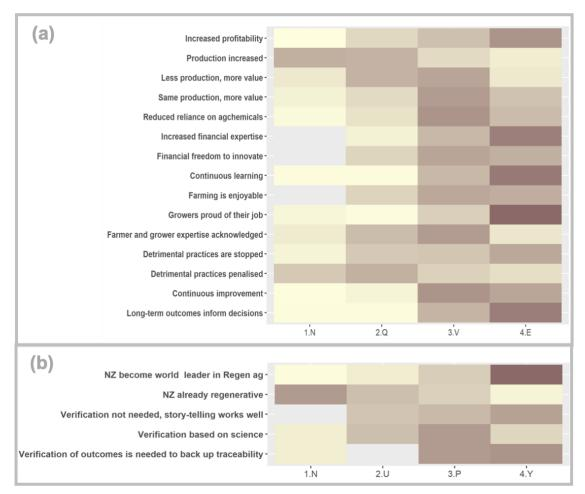


Figure 3. Importance ratings given to 20 different outcomes relating to the financial success of farming businesses, soil health, social wellbeing, mindset) in the context of regenerative farming systems (a) and veracity of statements made about marketability of RA produce (b).

Panel (a) shows the relative distribution of answers to questions about the importance of particular soughtafter farming outcomes. Participants were asked to rate the importance of a range of outcomes using a Likertscale survey. The figure shows the relative proportion of participants having chosen option 1 (not so important), 2 (quite important), 3 (very important) or 4 (extremely important). Panel (b) shows the relative distribution of answers to questions about the veracity of statements about marketability and the extent to which participants agreed with any given statements. Participants were given the choice between 1 (not true), 2 (unsure), 3 (possibly) or 4 (yep, I agree). For both panels, the colour intensity is proportional to the number of participants choosing that option: from grey (no participants selected that choice) to dark brown (most participants selected that choice). *Adapted from Grelet GA, Robson-Williams M et al. 2021*⁵⁵

1d Principles of RA in NZ

RA is principles-based. This has a bearing on everything from the mindset of the individual farmer to the care of the farm system, to the stewardship of the larger ecology in which the farm sits, and the surrounding community. RA is not just a number of core practices, farming strategies or prohibitions. Before we focus on some of the RA principles, we look at some of the context for RA.

Differences between practices-focused and principles-led systems

The industrial approach that defined the 20th century strove to maximise efficiency by prescribing and enforcing certain practices. The formal education systems, manufacturing, large corporate structures, and indeed the industrial farm are examples.

Figure 4 illustrates how living systems differ from industrial systems. Industrial approaches focus on 'best practices' and rely on high energy inputs. The regenerative approach is centred on principles and optimised for flexibility and self-maintenance, and it requires less non-renewable energy. It is democratising, fit for living systems, and encourages perspective shifts and learning.

This focus on living systems also encourages holism and recognises interdependence. It is perceived as being better suited to systems requiring agility. Box 1 provides two examples where a shift of focus from practices to principles has been implemented at a global scale for increased operational learning, agility, and transparency.

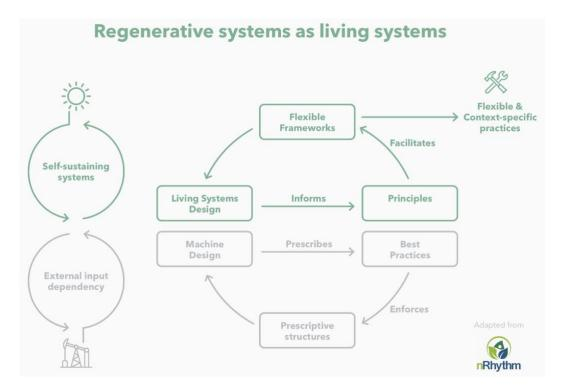


Figure 4. The differences between practices-focused (e.g. industrial systems) and principles-led systems (regenerative systems) (adapted from nRhythm, <u>https://www.nrhythm.co</u> - with permission).

Box 1. Lessons from humanitarian aid and international development

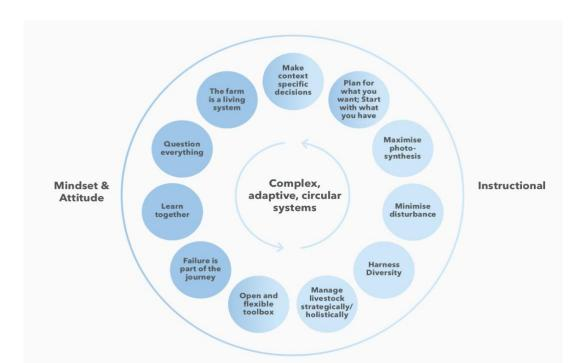
The shift from best practices to principles-centred design has been implemented in the last 10 years. We provide two global examples. The first is the Digital Development Principles, a set of nine principles endorsed by nearly every UN organisation, the World Bank, the Bill & Melinda Gates Foundation, many national governments, and scores of other international non-governmental organisations (INGOs). The digital principles help to guide investment in new areas of innovation, ensuring the area remains collaborative and duplicated failures are rare ⁴. They also prioritise the inclusion of beneficiaries. The digital principles inform the movement of tens of billions of dollars each year.

The second example is the Digital Investment Principles, which direct funding for public health initiatives globally. Here again, major UN organisations, the WHO, INGOs and national development offices have endorsed the principles to help align investments. While a best-practices approach created fragmentation and opacity, these principles are driving huge gains in transparency and learning. By focusing on principles, we are not dodging the difficult task of definition: we are setting the stage for decades of successful collaboration.

Regenerative principles being applied in NZ ⁸⁶

We asked 21 leading RA practitioners (farmers and educators/consultants) in three sector-based focus groups, "What are the high-level principles that guide your farming practices and/or decisions?" and "What does it mean to have a regenerative mindset?" We focused discussions on activities taking place behind the farm gate.

There was strong alignment of principles between the pastoral, arable and viticulture sectors. Similarly, the RA practitioners' responses about a regenerative mindset were, for the most part, inseparable from the principles. We have therefore integrated all the responses into the 11 principles shown in Figure 5.



1.	The farm is a living system	Living systems are complex and constantly evolving – understanding how nature functions supports holistic decision-making.
2.	Make context-specific decisions	Context varies from place to place, person to person and season to season – adapt your system and practices to suit.
3.	Question everything	Be curious, question your beliefs and test different ideas.
4.	Learn together	Connect with like-minded peers to speed up the learning journey – include perspectives different from your own.
5.	Failure is part of the journey	Push beyond your comfort zone - small failures provide the best learning opportunities.
6.	Open and flexible toolbox	Try to use practices that help improve ecosystem function while keeping others up your sleeve for if or when you need them.
7.	Plan for what you want; start with what you have	Transitions take time – clear goals, monitoring and planning are key.
8.	Maximise photosynthesis (year-round)	Treat your farm like a solar panel – bigger green leaf area supports greater photosynthesis meaning more food for soil microbes and improved soil health.
9.	Minimise disturbance	Keep the soil covered and limit disturbance from chemical application, soluble fertiliser, machinery and livestock compaction.
10.	Harness diversity	Diversity benefits the whole ecosystem – microbes, insects, plants, birds, livestock and your community.
11.	Manage livestock strategically/holistically	Livestock are a powerful tool for building biological function and fertility in our soils, when managed well and adaptively.

Figure 5. Regenerative principles being applied in NZ. 11 principles were identified by a focus group of 21 leading RA practitioners (RA farmers and educators). *In: Lang et al. 2021*⁸⁶

These principles reinforce the message in Figure 5 that regenerative systems need to be managed as living systems, complexity needs to be embraced, and an adaptive and context-specific approach to farm management and design adopted. The principles on the left of Figure 5 relate to social and psychological behaviours ('Mindset & attitude') whereas those on the right relate to the implementation of farm practices ('Instructional'). Not surprisingly, some of the instructional principles are similar to the current soil health framework (see: 6 Principles of Soil Health) taught by RA educators in the USA. Thus, while every farm is unique, there are universal social and ecological principles.

The more centrally aligned principles in Figure 5 show that RA is a journey, and that the transition takes time and will pose challenges. They reinforce the importance of the context of a given farm or farmer (including strengths and limiting factors), goal-based planning, and the exploration of new tools/practices while not abandoning the safe and familiar. Practitioners made the point that even following only a few of these principles can deliver positive outcomes, although the full potential comes from working with all of them.

This exercise and the resulting principles are just an initial contribution, and we expect they will evolve. Essential to this evolution will be the braiding of insights, visions and influences from mana whenua, including Māori agribusinesses.

1e A step towards understanding RA in NZ: to what extent are current farming systems generating regenerative outcomes?

If the claim that NZ farming systems are already regenerative were true, it would have significant implications for NZ's ability to capture international premium and niche markets. Clearly, the opportunity to position NZ as a world leader in regeneratively produced food and fibre is an opportunity we can't miss.

This question was also raised by our needs analysis focus groups (see section 2). In addition, most participants of our sector working groups indicated that they thought the statement "NZ is already regenerative" is not true, but they agreed with the statement "NZ becomes world leader in RA". Here we break the question down into the following sub-questions:

- Are currently measured **outcomes** indicative of the land being managed regeneratively?
- Are RA **practices** different from practices employed in mainstream farming systems?
- How in-line with regenerative **principles** are current mainstream farming management types?
- How do people deeply involved in our agricultural sectors perceive their performance?

We undertook a time-constrained scan of the peer-reviewed literature and websites for a high-level stock-take of the available information. We gathered all the information we could find in under 5 hours using Google Scholar, Web of Science and Google searches. We started with the premise that RA and mainstream management are entirely different. Table 2 summarises the current stock of information.

Table 2. Stock-take of information currently available in NZ about practices, principles and outcomes from RA and from mainstream farming systems. Knowledge gaps are indicated in bold.

		RA	Mainstream
	Observations: anecdotal (e.g. by farmers)	At farm scale in all regions of NZ. No observation at scale greater than the farm.	At farm scale and greater scales (sub- catchment, catchment, region) in all regions of NZ.
Outcomes	Observations: scientific studies	Farm-scale NZ: pastoral RA farms – only one whole-of-systems study replicated across multiple pastoral farms, still unpublished (Grelet, pers. comm.). Other studies on the way, focusing on one farm at a time (Smith & Scoffield, pers. comm.). Several published studies comparing organic or biodynamic with mainstream farms. Several studies focusing on outcomes generated by a subset of practices (deferred grazing, integrated pest management, various biological inputs, cover cropping, increased pasture diversity, livestock integration, and others; please refer below to the list of practices employed by RA practitioners in NZ). Greater scale – no scientific data available for NZ.	Wealth of published scientific data from existing NZ farms, catchments and regions; subject to considerable analysis
	Predictions: based on models	NZ: one preliminary unpublished, model-based simulation (Taitoko, pers. comm.). More modelling studies needed for NZ to predict impact at farm scale and at greater scales . Overseas: several published catchment- or regional-scale assessments e.g., ^{115, and many others; 135}).	Wealth of published predictions for NZ based on models such as Overseer. At farm and greater scale.
Practices		Published for individual sustainable alternative agricultures, which inform the evolution of RA (e.g. organic, no-till, integrated pest management). Catalogued here for the current RA concept in NZ.	Many published studies describing and cataloguing mainstream practices.
Principles		At farm scale: recorded in the present research. At larger scale: none for NZ.	Some research on what it means to be a 'good farmer' has been done, mostly investigating 'values' and how these underpin practices. Also several published guidelines for 'good farming practice principles' at farm scale e.g., ¹³³ and at larger scale (e.g. to mitigate the negative impact of farming on freshwaters ¹¹³).

Outcomes of agricultural activities in NZ

Since there are no published outcomes for RA systems in NZ we cannot compare them with mainstream farming systems. However, we can summarise some of the natural and human capital outcomes that can be directly or indirectly attributed to agricultural activities at the national scale, mainly from mainstream farming systems given the low percentage of RA farmers. The NZ agricultural sector is performing well and demonstrating leadership in some categories; in others it is creating environmental and social challenges. Such challenges need to be addressed if NZ is to claim to deliver 'regeneratively produced' food and fibre.

Table 3.	Outcomes	realised	in	NZ	linked	to	agriculture.

What's working WELL Agriculture contributes substantial amount of nat	tional wealth	Soil C stocks and agricultural GHGs	Commitment to the protection of NZ
In the year ended March 2020, the gross domestic product (GDP) of this industry amounted to over 13.5 billion New Zealand dollars (NZD).	NZ ranks 7th producer of milk worldwide with 21.9 million metric tonnes produced in 2019 ¹⁵⁹	Very low emissions per kg of milk, meat & wool when compared with most other developed countries ^{92; 93}	natural capital Word-leading commitment to protecting NZ terrestrial capital: mountain and river declared legal entities
Primary industries (including mining and forestry) represent 7% of NZ GDP ¹⁶⁰	As of June 2019 there were approximately 26.7 million sheep, 6.35 million dairy cattle and 3.92 million beef cattle livestock in NZ ¹⁵⁹	New GHG-progressive scheme launched by Fonterra ⁴⁵	Increased protection measures for marine environment
Extending calculation to all economic activities linked to agriculture: Ag sector contributes approximately 12.4% of GDP and 78% of total exports ¹⁸¹	In 2019 around 86,700 people were employed in the NZ agriculture industry, a slight increase from the previous year. The agriculture, forestry, and fishing industries had the second-highest number of enterprises operating in NZ, behind the rental, hiring, and real estate services industry ¹⁵⁹	Soil C generally high & maintained (some arable and dairy farms being the exceptions) – see soil carbon discussion in section 1g	Land-based ecosystem services in NZ are estimated to be worth 60 billion NZD per year, equivalent to 30% of GDP ³⁹
NZ's primary sector (including mining and forestry) reached 46.4 billion NZD out of a total of 58.3 billion NZD of goods exported to June 2019 ¹⁴² What's NOT working well	NZ fresh fruit export value is estimated at 3.4 billion NZD, with kiwifruit the leading fresh fruit export $^{\rm 159}$		

Biodiversity outcomes ^(*)	Soil	Water	Climate
Almost 4,000 native species are currently threatened with or at risk of extinction ¹¹⁸	192 million tonnes/year of soil is lost (equivalent of 400,000 dump trucks) and approximately 44% of soil loss comes from pasture ¹¹⁷	95% of river nutrients are a result of diffuse loss from agriculture ¹³⁶ . NZ continues to experience "worsening nitrogen pollution in rivers" ¹³⁰ leading to harmful effects on biodiversity ¹²⁹	Nearly half of NZ's emissions come from agriculture ¹²⁹ and NZ's gross GHG emissions per capita and per unit of GDP remain among the five highest in the OECD ¹²⁹
Almost three-quarters of native fish threatened with extinction ⁸⁸	One-third of soils in NZ have too-high phosphorus levels due to (over)supply of fertilisers ¹⁰⁰	Freshwater 2020 estimate 46% of lakes >1 ha are in poor or very poor ecological health ¹¹⁸	Under climate warming, large areas of NZ are projected to have more droughts and more intense rain events ¹¹² and climate warming will bring more pests and diseases that affect the agriculture and horticulture sectors ¹⁸²
NZ species extinction rates are among the highest in the world ¹²⁹	Nearly half of monitored NZ soils have too-low levels of macroporosity ¹⁰⁰	In Canterbury, Otago, Marlborough and Hawke's Bay, water demand is exceeding what is available and sustainable ¹²⁹	Average temperatures will increase by about 0.7–1°C by 2040 and by 0.7–3°C by 2090 ¹¹² , and by 2090 representative regions within NZ are forecast to receive 20–60 additional heatwave days per year according to climate forecasts ¹⁸²

(*) Agriculture is not the only driver of native biodiversity loss – The extent to which agriculture contributes directly or indirectly to biodiversity losses depends on the species / ecosystems and is a topic of active research.

Practices employed in RA systems

Here we list the main practices adopted by RA practitioners in NZ. Many practices employed in RA systems are also employed in mainstream systems and so they overlap. However, a number of practices (shown in **bold)** are found only in RA systems.

Table 4. Practices employed by RA practitioners in NZ. The list is not exhaustive and is continually evolv	ving. Practices in bold are <u>not used</u> in mainstream systems.

Practice	Description	Purpose(s)
Diverse cover crops	Short-term non-cash crops sown between cash crops in arable systems, including species with different plant functional traits (>8 species). Seed growers may be limited to 4–8 cover crop species to avoid cross-contamination risks.	 Maintain photosynthesis between cash crops to increase insect and microbe diversity and abundance. Keep the soil protected from sun, wind and rain. Mobilise and cycle nutrients for the following crop. Improve soil health, especially soil structure. Reduce pest and disease pressure in the following crop.
Diverse forage crops	Forage crops usually with >8 species that have different intended functions (i.e. animal nutrition, plant health and/or soil health). Commonly grazed in summer, autumn and winter.	 Similar role to traditional forage crops, providing feed when demand exceeds pasture supply. Diverse diet where animal can self-select for different nutritional needs. Provide habitat and food for beneficial insects and reduce pest pressure. In-fill species suppress weeds. Reduced fertiliser and chemical need. Litter protects soil from hooves. Some species regrow post-grazing. Maintain/improve soil health.
Diverse perennial pastures	Diverse pastures are sown (16 to 40+ species sown using direct drilling) to assemble perennial plant communities with high functional diversity. Species composition and diversity change through time.	 Increase resilience to variable climate (including extremes). Increase nutritional quality of forage. More even growth rates year-round. Maintain/improve soil health. Reduce/eliminate leaching.
Bale grazing	Placing hay bales throughout paddocks that are strip grazed during winter. Hay is balanced with fresh pasture. Intentional bale 'wastage' creates a fertiliser effect and improves soil health.	 Feed supplement for cattle during slow-growth winter period, replacing need for forage crops. Improve paddock performance due to nutrient, carbon and seed inputs. Balanced protein, energy and fibre feed supply.
No-till and residue retention	Sowing of crops or pastures without cultivation. Retaining some or all crop residues on the soil surface as protection.	 Minimise soil disturbance. Lower crop/pasture establishment costs. Protect soil from wind, rain and sun. Residue feeds worms and other soil microbes.

.		
Integrated pest management	Managing arable land to promote beneficial insects, especially those that predate crop pests.	 Increase natural control of crop pests. Reduce need for pesticides.
Minimising synthetic fertiliser inputs	Multiple different strategies, including shifting to foliar application, increasing nutrient cycling and nitrogen fixation, changing fertiliser sources.	 Decrease negative impact on soil biota. Reduce risk of losses to waterways. Increase efficiencies of uptake. Reduce input costs while maintaining/improving profitability.
Minimising chemical inputs	Reducing/ eliminating chemical inputs where practical, including seed dressings, weed sprays, fungicides, insecticides, drenches, dips, cleaning products, and/or substituting with biological alternatives.	 Minimise impact on beneficial insects, including neonicotinoids on bees. Minimise impacts on soil and rumen microbiome. Minimise potential harm to insects, fish, animals and people. Improve ecosystem resilience to pest outbreaks.
'Buffering' synthetic and chemical inputs	Using carbon-based products such as humate-derived substances to chelate fertiliser and chemicals.	Increase input efficiencies and reduce rates.Support biological breakdown.
Inoculants, bio- stimulants and carbon-rich amendments	Inputs designed to enhance the function of soil, plant and animal microbiomes in either a targeted or general manner. Common products include fish hydrolysate , seaweed derivatives, diluted seawater , compost, aqueous compost extracts, biochar , isolated fungi/bacterial strains.	 Increase biological activity. 'Turn on' quorum sensing genes. Promote soil biodiversity. Promote soil functional diversity. Optimise mobilisation of nutrients from complex/bound forms to plant-available forms. Physicochemical immobilisation of excess minerals including heavy metals.
Mineral balancing and trace elements	Ensure sufficient amounts of soil minerals are present for optimal soil and plant function. Ensure minerals are 'balanced' so as not to antagonise the ability of plants to take up what they need. Some practitioners use the Albrecht–Kinsey soil audit methodology to diagnose balancing requirements.	 Optimise elemental stoichiometry in soil. Optimise soil flocculation. Reduce/eliminate micronutrient deficiencies in plants and animals.
Timing interventions using the lunar calendar	Some practitioners take into account lunar and other astral cycles to determine the timing of particular interventions on their systems, such as planting or harvest.	Optimise plant growth.Optimise the quality of plant biomass at harvest.
Regenerative grazing management	Adaptive multi-paddock grazing, deferred grazing.	 Increased carbon fixation via photosynthesise as much as possible. Promote carbon allocation below-ground via litter trampling or root exudate. Increase nutritional value of forage for animals. Provide shelter to livestock from wind and sun exposure.

Compatibility of practices employed in mainstream systems with RA principles

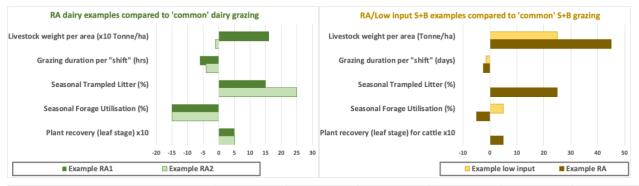
RA is most clearly described by principles rather than practices (Figure 5). To evaluate whether existing farming systems in NZ are managed regeneratively, we compared common mainstream practices with the principles introduced in Figure 5. There are both commonalities and differences (Table 5).

Table 5. Compatibility of common practices or management strategies employed in mainstream farming systems in NZ with instructional RA principles (as given in Figure 5: **#4 Maximise photosynthesis (year-round), #5 Minimise disturbance, #8 maximise photosynthesis year-round, #9 minimise disturbance, #10 harness diversity**).

Mainstream practice or management strategy	Compatibility with RA principles
Pastoral farming systems	
Rotational grazing systems promote perennial pasture growing year-round.	Compatibility with principles #8 and #9.
NZ perennial pastures include mixed grass & legume.	Compatibility with principle #10
Compared with much of the rest of the world, NZ rotational grazing systems are world- leading. NZ has some of the lowest greenhouse gas and water footprints per kg of meat, milk and wool globally ⁹² . NZ farmers also have a reputation for being highly innovative and fast adopters of new practices and technologies ^{10; 22; 172} .	Compatibility with principles #4 and #5.
Set stocking, short rotations or regular severe (low residual) grazing suppresses grass growth and photosynthesis and can also create bare exposed soil between pasture plants.	Incompatibility with principle #8.
High rates of synthetic fertilisers common in more intensive systems are considered a disturbance to the diversity and function of the soil microbiome, as are herbicides used for weed control. Tillage for summer or winter forage cropping is a mechanical disturbance, and these tilled forages often receive selective herbicides and pesticides.	Incompatibility with principle #9.
Tilled summer crops and winter forage are usually monocultures and incur substantial soil losses. While grass + legume pastures are more diverse than monocultures, the diversity is very low relative to more common regenerative practices where 8 species from 3+ functional groups would be considered low to moderate diversity.	Incompatibility with principles #9 and #10.
Arable farming systems	
Adoption of no-till arable systems is increasing steadily ^{32; 73} , while the number of tillage passes has been steadily decreasing over the last 10–15 years (minimise disturbance) ⁴⁸ .	Compatibility with principle #9.
NZ arable farmers also have some of the most diverse crop rotations in the world, with the Foundation for Arable Research (FAR) collecting levies across 45 categories and 80–100 different species (FAR, pers. comm.). Most arable farms have some degree of livestock integration across the rotation, although in some regions the traditional mixed cropping system with longer pastoral restorative phases has become less common (FAR, pers. comm.).	Compatibility with principle #10.
Winter fallow periods have largely disappeared, particularly in the South Island, due to an increase in autumn sowing for winter cover crops (e.g. oats, rape, ryecorn, grass, kale), and catch crops (e.g. oats, triticale) being grown post winter crop grazing events and prior to spring sowing. However, the paddocks are bare for short periods to allow turnaround time. (T Fraser, pers comm).	Partial compatibility/incompatibility with principle #8.
Most arable crops are grown as monocultures and weeds are controlled with selective herbicides, which reduces diversity. High rates of synthetic fertilisers are common, as are a wide variety of herbicides, insecticides and fungicides which reduce diversity and disturb the soil microbiome.	Incompatibility with principle #10.

Grazing management

Grazing management is a complex topic. NZ is a world leader in rotational grazing systems. To see how this differs from RA multi-paddock adaptive grazing, we gathered individual data on a few key metrics from farmers considered capable and successful managers (Figure 6).



	Dairy			Sheep & Beef		
Attribute (November to March only)	Common	RA1	RA2	Common	Low input	RA
Animal biomass Density (Tonne/ha)	90	250	80	5	30	50
Seasonal Forage Utilisation (%)	85	70	70	75	80	70
Grazing duration per "shift" (hrs)	12	6	8	72	36	12
Plant recovery (leaf stage) for cattle	3	3.5	3.5	3	N/A	3.5
Seasonal Trampled Litter (%)	5	20	30	5	5	30

Figure 6. The need to account for multiple nuances of grazing management when researching the impact of RA on the performance of pastoral farming operations. Here anecdotal data are shown for a selected number of grazing management attributes (restricted to cattle operations, and November to March) as reported by six individual farmers spanning a range of grazing management, from 'common' rotational grazing, via 'low-input' to RA (e.g. adaptive multi-paddock grazing). All dairy farms were in the Otago/Southland regions. Sheep & beef farms were spread out across North and South NZ. Absolute data are given in the table. To emphasise differences between 'common' rotational grazing management, the graphs display the data contained in the table, after calculating the relative differences between 'common' and RA/low input for both dairy (left panel) and sheep & beef (right panel) operations.

The differences highlighted in Figure 6 warrant explanation and exploration. In the pastoral focus group, RA practitioners explained why they focused their management on plant recovery, grazing density and trampled litter. Greater plant recovery captures more energy to feed livestock and soil microbes while encouraging deeper rooting. Higher grazing densities aim to (i) even out grazing and/or excess trampling to keep pastures vegetative, (ii) improve animal performance through frequent shifts and uniform nutrition, (iii) even out the distribution of manure and urine, reducing nitrate leaching and improving nutrient cycling between animal-plant-soil and (iv) moderate soil temperatures through trampled litter to increase water-use efficiency. They also stressed that grazing management must adapt to seasons, weather, stock classes and lifestyle preferences (which is why Figure 6 includes anecdotal data for November–March and cattle only).

Research on RA pastoral systems must explore in detail soil, plant and animal responses to management across the continuum of grazing systems. The large differences highlighted in Figure 6 emphasise that research into other aspects of pastoral systems (i.e. diverse pastures) must account for the nuances of grazing management. Any research that fails to do so will be of limited relevance.

Self-reflection: insight from the arable, dairy, sheep & beef, and viticulture sector working groups ⁵⁵

We asked the 60 participants in our sector working groups to reflect on what is working well in their systems and can remain the same, what is not working, issues to be resolved, and whether they consider NZ systems perform better than elsewhere ⁵⁵. Besides mentioning the advantages of our climate, participants from every sector expressed a belief that continuous improvement, learning, and innovation are inherent in the culture of NZ farming. They believe NZ is striving to be more sustainable and is attentive to animal welfare. The grass-based systems, diverse arable rotations and widespread use of precision farming practices and minimum tillage are considered strengths, as is the international reputation of NZ products.

Our participants also acknowledged where the systems are not working well and where there is a bigger gap between current and regenerative agriculture. Common to all sectors are concerns about water quality, intensive production-focused farming systems based on monocultures, and the proportion of our agricultural produce that is sold as commodity with no added value. Other concerns related to the lack of biodiversity in the systems, the high level of non-renewable resources used, profitability, and the lack of connection between consumers and producers.

Many participants consider that NZ systems perform as well as, if not better than, international counterparts, particularly in contrast to heavily industrialised systems. The advantages come not only from favourable climate and soils, but in the range of practices and quality and mindset of the farmers. However, some believe NZ systems are not superior to those overseas and cited systems driven by quantity not quality and high variability in farm performance within NZ.

1f NZ's unique context

Finally, a discussion of RA in NZ must be anchored in its particular biogeographical context and uniqueness. This is particularly relevant to overseas niche markets for regenerative products, which are affected not only by international definitions of RA, but by their own perception of what 'regenerative' means, which we also discuss at the end of this section.

Soil carbon 89

NZ soils have a relatively high carbon (C) content. For example, the top 30 cm of NZ soils contains on average 90 tonnes per hectare, compared with 30 and 80 tonnes for Australia and England, respectively ⁴². For comparison, we retrieved soil organic carbon (SOC) stocks data (0–30 cm) from the FAO's ecoregion/biome database https://ecoregions2017.appspot.com/ ⁴² for countries with similar geographical context to NZ. To do so, we only included countries with centroid latitudes ranging from 34° to 48° from both hemispheres (to avoid comparison with countries with large areas of peatlands) and countries with a total area larger than 10,000 km².

Figure 7 indicates that mean SOC stocks for NZ soils (averaged across the whole country) are at the higher end of the SOC range for countries at similar latitudes. These are national averages, and regional variations are significant (as indicated by the large standard deviations), but these data illustrate the inherent C richness of NZ soils.

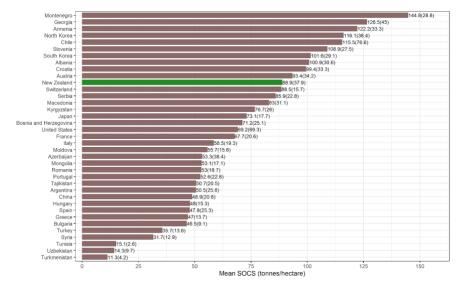


Figure 7. Mean SOC stocks (0–30 cm depth), by country ⁴². Mean and standard deviation for each country are also indicated next to the relevant bar. Values for NZ are highlighted in green. *McNeill S & Mudge P. 2021. Unpublished (with permission).*

RA practitioners claim

that their systems will decrease atmospheric CO₂ concentration by sequestering C in above-ground biomass and in soil, especially at depth ¹⁷⁰. Significant C accruals under adaptive multi-paddock

grazing management are possible ^{83; 158}. If the top 0.3–0.4m of global agricultural soils could sequester 2 to 3 Gt of C per year globally, this would effectively offset 20–35% of global anthropogenic greenhouse gas emissions. This is a blanket calculation, which does not account for C stored at greater soil depth, and while some soils already have high C content and are less likely to accrue much more C, others may increase stocks by 10 per 1,000 or more.

The key question for RA in NZ is how and where can soil C further increase? Changes in NZ land use affect soil C stocks in the top 30 cm ¹⁰⁸, although it is unclear if these changes reflect differential rates of loss or sequestration. However, there is limited published evidence indicating that specific management practices have a large impact on soil C stocks in NZ, even to 60 or 90 cm depth ¹⁴⁹.

Soil C accumulation is not fully understood. As land management changes, soils may become sources or sinks of C, as a balance between inputs from plants on one hand and losses through decomposition of organic matter and leaching on the other. Recently attention has shifted from understanding the recalcitrance of soil organic matter to decomposition, to considering how to protect it from breakdown via physical, chemical or biological stabilisation ³⁸. Much of this stabilisation happens via adsorption onto mineral surfaces. Therefore, some believe that soils can become 'saturated' with carbon ¹⁵⁴.

However, the concept of a C saturation threshold is disputed. Indeed, statistical analyses of NZ soil C data show that the top 0–15 cm of pastoral and cropping soils can store more C ¹⁰⁷. Modelling work has also shown that observed soil C (30 cm depth) is inconsistent with the amounts predicted by a saturation threshold for soil C ⁷⁷, but matches a newly published model that links stabilised soil C directly to C input ⁷⁸. A recent study (using data from over 9,000 European soil samples, to 20 cm depth) found that stable mineral-associated organic matter saturates, but that the less stable particulate organic matter C may accumulate indefinitely, with C allocation between those two pools strongly influenced by nitrogen and the vegetation types (including forests) ²⁶.

A number of recent investigations emphasise the overlooked roles of management-induced changes in soil depth e.g.,¹⁵⁶, which can result in soil C accruals via the build-up of topsoils, as anecdotally reported by RA practitioners, although quantification is technically challenging. There is also conflicting evidence on the impact of land use and management on the quantity of C stored below 30 cm (e.g. to 60 or 100 cm depth) ^{123; 184}. To address unknowns about C storage at depth, the National Soil Carbon Monitoring System for Agricultural Land in New Zealand is currently quantifying soil C stocks to 60 cm depth ¹²³.

Evidence from both experimental and modelling studies is mounting for the so-called "soil microbial carbon pump" ¹⁸⁴ or "liquid carbon" pathway ⁷². Modelling and experimental studies show that accumulation of microbial necromass, initially fuelled by plant photosynthetates via rhizospheric processes, may be the primary driver of soil carbon accruals ^{114; 184}. Biodiversity stimulates this microbial carbon pump ^{81; 87; 184}, which is highly relevant to RA.

In conclusion, how and where NZ soil C stocks may change and how stable any accrued C may be is being actively researched. Soil C increase might not be wanted in some sectors (e.g. some viticulture operations consider low soil C to be critical to 'terroir'). If soil C is to be included in the NZ emissions trading scheme, the magnitude of C accruals at depth is of interest. Some premium and niche markets for regenerative products emphasise climate change mitigation via agricultural carbon sequestration (see subsequent section on NZ's agricultural trade).

RA in NZ needs to expand its narrative around soil C to (i) soil C retention (including mitigating surface erosion and retaining soils), (ii) maintenance or increase of soil carbon functionality (e.g. impact on production, water capture and retention, biological activity and diversity, ecosystem resilience (ref)) and lastly (iii) potential acceleration of C sequestration in the top soils and subsoils by increasing plant diversity and regenerative grazing management e.g., ^{8; 13; 18; 116; 131; 144; 155; 157; 179; 183}.

Native biodiversity 126

Islands are more easily protected than continents from incursion of harmful species and contaminants. However, NZ also faces considerable challenges to protecting biodiversity as the primary production sectors (agriculture, horticulture and forestry) rely on exotic species ⁵⁰. The introduced grazers and browsers – sheep, cattle, domesticated deer and goats – are largely supported by introduced grasses and forbs.

The native flora evolved under the influence of bird browsing only. Introduced mammals, both those used for agriculture and feral species, can wreak considerable damage on natural ecosystems. The impact of birds and ruminant grazing is very different: ruminants have a much greater effect than birds, as teeth crush plant material more thoroughly and cut stems much closer to the ground. Hooved animals exert much greater foot pressure than birds, compressing the soil and compacting it to a much greater extent, especially in winter.

Native grasses have evolved to thrive in the face of bird grazing ^{7; 15}, but unlike the often rhizomatous, sward-forming introduced grasses, they find it difficult to tolerate repeated sheep and cattle grazing ⁴⁶. Native herbs are often nutritious, and therefore often preferentially targeted by grazing mammals, and are also easily overwhelmed by sward-forming exotic grasses and fast-growing exotic herbs. Rabbits and hares often reach plague proportions in weakly managed landscapes and can decimate native herbs and lowing-growing shrubs alike. Without careful management, the native flora can gradually lose ground and then disappear entirely, creating large swathes without the native biodiversity that our native taonga species depend upon and support.

The native fauna, especially birds and reptiles, have been seriously depleted by invasive mammalian predators ⁶⁷. The largely endemic native fauna evolved without mammalian predation, and the introduction of these species (mustelids, rodents, possums, cats, etc.) has driven many species to, or close to, extinction. These native species would have played a diversity of critical, but now lost, roles in pre-human NZ ecosystems. The rapid expansion of livestock-based agroecosystems has therefore had a detrimental impact on our native species.

This point of difference between NZ and other countries is significant in the context of RA. Indeed, the prairies of North America and the savannahs of South Africa have inspired many of the modern grazing strategies implemented in RA, with practitioners seeking to mimic the original behaviour of native ruminants/herbivores to promote the return of native plant communities and original ecosystem functions, which they heavily influenced ¹⁴⁸. By contrast, the modern ecosystems of NZ, and especially horticultural and pastoral operations, are very different from those that were present historically. Therefore, an even bolder refocus of the RA biodiversity narrative is needed for NZ.

From a native biodiversity standpoint, even where remnants of the native vegetation remain (as wetlands, forest patches or grasslands, for example), their biotic composition and abundance have often been markedly altered from that of the past ¹⁰⁶. Many NZ ecosystems are novel ⁶⁰ in that they now comprise new assemblages of species, both above ground and below ground, and therefore very different interactions and processes.

Farmlands and rural environments are the areas of NZ where native biodiversity is most threatened, and the allocation of management resources for these areas is scarce. A 2017 study assessing NZ residents' preferences for native biodiversity outcomes found that 90% of respondents (representatives of NZ key population demographics) are willing to pay something to improve native biodiversity outcomes above current levels ¹⁶⁴.

With this in mind, the RA narratives in NZ needs to refocus on whether RA farming ecosystems can be further evolved to (i) protect existing native species, (ii) reverse declining trends to prevent native biodiversity extinction while (iii) increasing ecosystem total (all taxa) biodiversity to (iv) maintain or increase ecosystems multifunctionality ¹⁰². While RA practitioners are actively seeking to promote (iii)

and (iv), there is only limited integration of principles promoting (i) and (ii). Promotion of (i) and (ii) will require incorporating landscape-scale biodiversity processes and flows of species into farm design and management ¹⁰⁴. One can think of it as a "wildlife friendly approach to farming" ⁴³. This requires close observation and frequent adaptation – principles that are already an integral part of RA.

Hence, RA is a way to reconcile farming with conservation¹²⁸. Adapted from ¹²⁷, we propose five biodiversity principles to guide native biodiversity goals for RA farming systems in NZ:

- biodiversity-aware farm planning, integrated across the landscape and for the long-term
- understanding of current threats to biodiversity and anticipation of future threats
- continuous monitoring of biodiversity outcomes (e.g. native plants and birds, invertebrates including aquatic)
- adaptive biodiversity management based on monitoring outcomes
- enough humility and patience to learn from the land.

Soil erosion ³⁵

Soil erosion is estimated to cost NZ up to NZ\$300 million per year, in part because of the steep landscape. The Land Use Capability classification splits the landscape into eight classes based on erodibility, wetness, soil properties and climate ⁹⁹ with increasing limitations on the suitability of particular land uses as class numbers increase. Only the first four classes are suitable for all types of agriculture. Within classes 5–7, pastoral farming practices, such as winter grazing and single-species winter cropping, exacerbate the risks to surface erosion ¹⁶. In classes 1-7, RA principles promote strategies, including the establishment of high-diversity fodder crops and perennial pastures, that increase soil aggregate stability and microbially-mediated changes in soil structure ^{121; 174}, all of which have the potential to reverse soil surface erosion trends (see Table 2). However, on steep slopes (NZ hill country), these strategies will not solve erosion due to rain-triggered landslides, unless they also draw upon landscape arrangements that promote the growth and habitats of (native) trees.

Prior to settlement by Māori and then Europeans, NZ was largely covered in woody vegetation as fire was infrequent. Māori-lit fires had only a limited effect on soil erosion because forest was replaced by fern and scrub ¹³⁸. However, following the introduction of European pastoralism, forest, fernland and scrub were replaced by exotic, shallow-rooted grasses, which greatly exacerbated surface and mass erosion (slips) ¹⁴, especially in soft-rock hill country. This resulted in flooding and sedimentation in low-lying areas ⁴⁹. Climate predictions for NZ for more frequent and intense rain events (see Table 1) and soil erosion will worsen unless land management changes. One of RA's challenges will be to incorporate strategies such as agroforestry or silvopasture to mitigate slips and landslides. This will require context-specific (e.g. planting versus natural regeneration) and policy-aware strategies (e.g. accounting for constraints in the Emissions Trading Scheme).

In summary, the very existence of current mainstream agricultural sectors swims against the biological and geophysical evolutionary current of our islands. This raises the bar high for RA in NZ, and also provides an opportunity for NZ to own its RA narrative and differentiate itself from the rest of the world.

NZ's agricultural trade 147

NZ's primary industries represent 7% of its GDP ¹¹⁹, which is more than three times the average for OECD countries. Agriculture itself contributes 12.4% of NZ traded GDP when the value-add of basic processing of agricultural products (excluding seafood) is included in the calculation (see section 1f). Clearly NZ's economy relies on its agriculture to a larger extent than many other developed countries. The marketing potential of agricultural products from RA farms can therefore have a substantial impact on the NZ economy.

On the domestic front, almost all New Zealanders (90%) are willing to pay to increase native biodiversity and would be willing to pay up to \$7.39 annually for each 1% increase in freshwater quality, according to two studies including representative samples of NZ population (Tait et al 2016, 2017). So, if providing RA can actually deliver greater biodiversity and significantly increase freshwater outcomes, there might be a niche or premium market potential for RA produce within the domestic market.

Given the reliance of the NZ economy on exports, the main issue is whether there are large enough overseas markets for our regenerative products. This is difficult to assess because those markets are still evolving and insufficient market research has been done. The issue can be broken down into two main questions:

- 1. Can NZ regenerative products be competitive in overseas markets, whether as a commodity or niche/premium produce?
- 2. What premium or niche markets are there?

To provide insights into the first question, we present here new data on UK and Californian markets¹⁶³.

In November 2020 samples of 1,000 consumers in the UK and California were surveyed using online Likert scale questionnaires in order to find out how much they knew about RA and its benefits. Only 40% knew anything about RA (Figure 8).

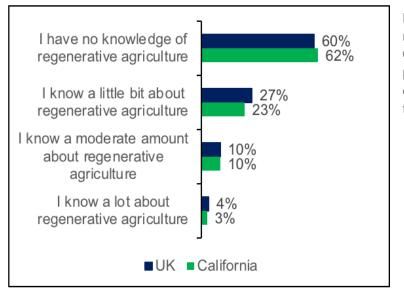


Figure 8. Knowledge of RA in a representative sample of UK (blue) and Californian (green) consumers; 1,000 participants answered the survey in each country. Adapted with permission from Tait *et al.* (2021) ¹⁶³.

Respondents who knew at least a little bit about RA were then asked which factors they associated with RA. The strongest association for both UK and Californian respondents was care for the environment (Figure 9). Reduction of C emissions was in the top seven benefits, but only a quarter of respondents strongly associated RA with C capture. Animal welfare was much more strongly associated with RA in the UK than in California.

Care for the environment	51%	3	2% 15%3 <mark>%</mark>	44%	35%	15% <mark>7%</mark>	Care for the environment
Restoring ecosystems and habitats	47%	32	% 15% <mark>6%</mark>	40%	37%	14% <mark>9%</mark>	Soil health
Soil health	45%	35	% 11% <mark>8%</mark>	40%	35%	17% 9%	Ecological health
Animal welfare	43%	36%	6 14% <mark>7%</mark>	38%	36%	15% <mark>11%</mark>	Restoring ecosystems and habi
Socially responsible production	42%	36%	5 15% <mark>7%</mark>	36%	36%	20% <mark>7%</mark>	Waste reduction
Ecological health	41%	36%	15% <mark>7%</mark>	36%	35%	19% <mark>11%</mark>	Reduced carbon emissions
Reduced carbon emissions	41%	38%	5 14% <mark>7%</mark>	35%	38%	18% <mark>9%</mark>	Organic production
Natural methods	41%	36%	17% <mark>6%</mark>	34%	33%	19% <mark>13%</mark>	No synthetic chemicals
No synthetic chemicals	40%	32%	16% <mark>12%</mark>	34%	39%	16% 11%	Natural methods
Waste reduction	39%	39%	15% <mark>7%</mark>	33%	38%	19% 11%	Socially responsible production
UK Organic production	38%	38%	16% <mark>8%</mark>	32%	30%	21% 18%	Roundup-free Californ
Higher biodiversity	38%	36%	16% <mark>10%</mark>	30%	38%	22% 10%	Animal welfare
Mimics natural processes	36%	38%	15% <mark>12%</mark>	30%	38%	22% <mark>11%</mark>	Mimics natural processes
Care of traditional cultures	30%	38%	21% <mark>11%</mark>	29%	38%	18% 15%	Higher biodiversity
Holistic management	27%	38%	20% 15%	29%	35%	22% <mark>14%</mark>	High productivity
Roundup-free	26%	33%	19% <mark>21%</mark>	26%	38%	19% 17%	Holistic management
Carbon capture	26%	40%	18% 15%	26%	37%	24% <mark>14%</mark>	Carbon capture
High productivity	22%	39%	25% 14%	22%	38%	22% 17%	Care of traditional cultures
Strong association	Moderate association				Strong association		
Little association	No association				Little association		

Figure 9. Factors associated with RA by UK and Californian consumers. Adapted with permission from Tait *et al.* (2021)¹⁶³.




Figure 10. Brand advert for regenerative produce emphasising the focus on reducing or eliminating carbon reductions. *Figure provided by the Merino New Zealand Company with permission to reproduce.*

The advertising strategies of brands and global marketing companies provide insights for question 2 (overseas premium or niche markets). Leading brands are promoting global issues. For instance, Allbirds have printed individual carbon footprints on all their products. They see RA as one of the biggest opportunities to reduce the impacts of their supply chain. While C is not the only metric that matters, they believe it simplifies the climate action message for both consumers and suppliers. Through the New Zealand Merino Company they are working with wool suppliers on a regenerative wool sourcing programme, ZQ^{RX}.

These types of commitments are becoming more common as brands align with consumers, making purchasing decisions in alignment with their personal values.

2 What do people want to know about RA in NZ and what research do they request?

2a Needs analysis across NZ's wider agri-food system

We ran 10 focus groups with four to five participants each, involving people from a range of professions across the NZ agri-food system as well as from media, finance, and science, and asked the participants what they wanted to know or what questions they had about RA ⁹¹. Understanding of RA was generally low, but there was a strong desire for common language and greater understanding.

Discussions on the definition of RA were tense. Participants advocating for a clear definition were mostly scientists wanting to test or study anecdotal claims, or marketers viewing RA as a value-add opportunity. By contrast, many other participants supported a broader framework or continuum for RA that encompassed philosophy, principles, values and practices. This perspective was concerned that narrowly defining RA could limit its evolution through innovation and adaptation by farmers. Conversely, there was confusion about where the boundary of RA lies and, for example, whether synthetic inputs are 'permitted' and how to determine whether a farm is already regenerative or not.

Reasons for participants' interest in RA varied widely. Many participants had a strong market orientation and saw RA as a great opportunity (or necessary shift) to maintain or improve the value of our exported produce. Participants with a strong financial perspective were interested in the potential to de-risk borrowing and lending on a number of fronts, including exposure to regulatory change, commodity prices, climate change, etc. Farmers tended to be focused on the opportunity to better balance environmental, social and economic outcomes, including improving social license and sequestering soil C while keeping things simple and enjoyable.

Some of the participants curious about putting RA into practice were not satisfied with philosophy and design principles alone. There were views that NZ is a very different context to other countries and practices needed to be customised. The huge challenge of developing specific guidance for so many different contexts may partly explain why RA practitioners favour a principle-led framework and resist prescriptive definition. By contrast, the current complexity of information on RA is seen as a barrier to farmers who would otherwise be interested.

The extensive discussion on understanding and defining RA has led to three areas of suggested future focus:

- developing a 'Regenerative Agriculture Continuum' that helps farmers identify where they sit and explore options
- developing RA principles that outline the purpose, desired outcomes and instructional principles
- developing a schedule of practices for farmers presented in a conventional style and specific to different sectors and regions.

Most participants agreed on the need to gather evidence on RA outcomes, but the specifics varied greatly. RA-aligned farmers wanted validation of the benefits they had been observing, whereas non-RA farmers wanted more confidence that adopting different approaches would be environmentally and economically beneficial. Marketers wanted evidence to support in-market claims that could capture higher prices. Financiers wanted evidence so that they could adjust the risk profiles for lending to farmers adopting RA systems with unfamiliar attributes, such as low fertiliser inputs or diverse

pastures and crops. Levy bodies wanted to especially know whether RA would help solve their sector's environmental challenges. Scientists wanted evidence for a wide range of reasons.

Overall, the reasons why participants were interested in RA varied greatly. Pull factors included being more environmental, more resilient, more values aligned, more profitable (including market premiums) and more fun. There were also push factors, such as regulation, societal pressure and problems with current systems. There was an extremely wide range of views as to what RA entails, which reinforces the need for this project. Almost everyone wanted to better understand RA in NZ, but the necessity for a clear definition was a source of disagreement.

2b Needs analysis by agricultural sector: insight into priority research topics for the arable, dairy, sheep & beef, and viticulture sectors

We asked the 60 participants in our sector working groups to rank particular research topics ⁵⁵. We designed quantitative surveys (using a Likert scale) based on the aspects of farming systems that participants rated as important for the system to be seen as being regenerative (see Figure 3, section 1c) and tailored these surveys to each sector. Participants could provide only one answer per question, choosing from four possible answers: 1 (not so important), 2 (quite important), 3, (very important) and 4 (extremely important).

The relative importance ranking for each topic was first analysed separately for each sector (data not shown). Rankings were then analysed across all four sectors. We coded each question against research areas that were common across all sectors, or against research areas that were sector specific. The relative distribution of ratings for each of these was then analysed across all respondents, without distinguishing their sector of origin, and these are shown in Figure 11. Sector-specific research areas are marked with an asterisk.

Based on the importance ratings given to each research area by participants in each sector (data not shown), we retrieved the top nine areas of research that received the most 'extremely important' ratings for each sector and assigned a ranking score to those (from 9 = highest ranking, to 1 = lowest ranking). We calculated the average ranking score obtained by each area of research and applied a weight correction to these scores to account for whether they were rated 'extremely important' by participants in a subset or in all four sectors.

Below is the list of research areas considered of extreme importance by participants after the weight correction was applied. The order did not change significantly by applying this correction (only topics 4/5 and 11/12 were in reverse order).

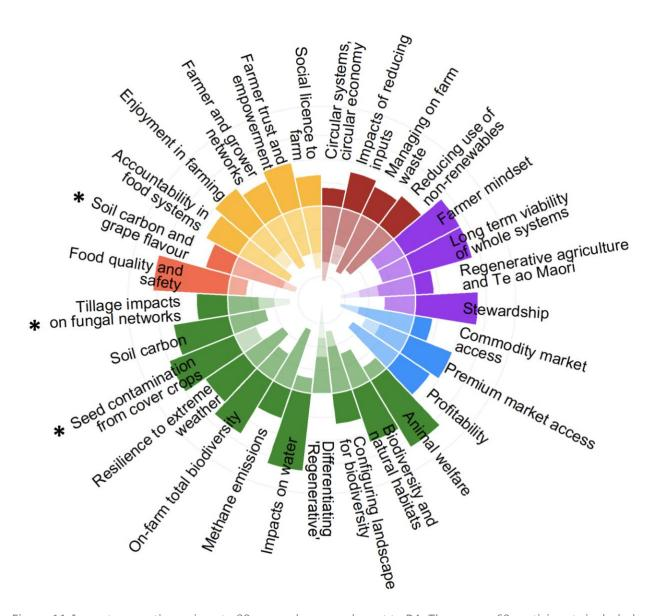
- 1 Impact of RA on freshwater outcomes
- 2 Impact of RA on food quality and safety
- 3 Relationship between RA and farmer empowerment and mindset

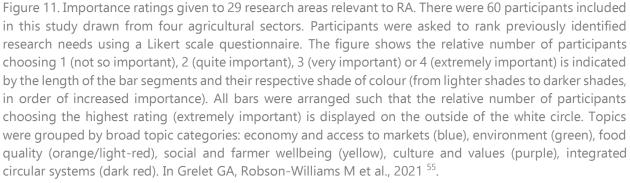
4 Long-term viability of whole systems and stewardship (impact of reducing inputs, long-term resilience to financial and climate change, next generation legacy, etc.) under RA

5 Impact of RA on animal welfare

- 6 On-farm total (all taxa) biodiversity under RA
- 7 Soil carbon (particularly in RA farming systems)
- 8 Impact of RA on farm and landscape resilience to extreme weather
- 9 Accountability in food systems

- 10 Impact of RA on NZ access to premium and niche markets
- 11 Role of RA in configuring farmscape for native biodiversity
- 12 Seed contaminations (arable) from multispecies crops and pastures
- 13 Relationship between farmer support and learning network
- 14 Profitability of RA farming systems
- 15 Role of RA for increasing enjoyment in farming.





2c Needs analysis for RA practitioners: what scientific research is called forth by RA practitioners in NZ?

Quorum Sense is a digital platform where practitioners of RA and their supporters can exchange information, express opinions, formulate ideas, and submit questions and answers in themed forums. Quorum Sense has 126 WhatsApp members (mostly restricted to RA practitioners operating at commercial scale), 700-plus newsletter members, and 3,000-plus Facebook members, depending on the platform of engagement. Quorum Sense has experienced 160% growth in 2020, averaging four posts per day (120 posts per month) in the closed Facebook group and dozens of messages per day in the WhatsApp group.

We invited members of the WhatsApp and Facebook groups to submit their top three impact research questions about RA, requesting that questions be tailored for scientists. Below is a summary of the 115 questions submitted by the approximately 60 Quorum Sense members who responded to our request. The questions are mapped against the themes presented in Figure 3.

Questions relating to soils dominate among most of the topics highlighted. A similarly high level of interest in soils characterised discussions within the sector working groups, which included no more than two RA practitioners per group.

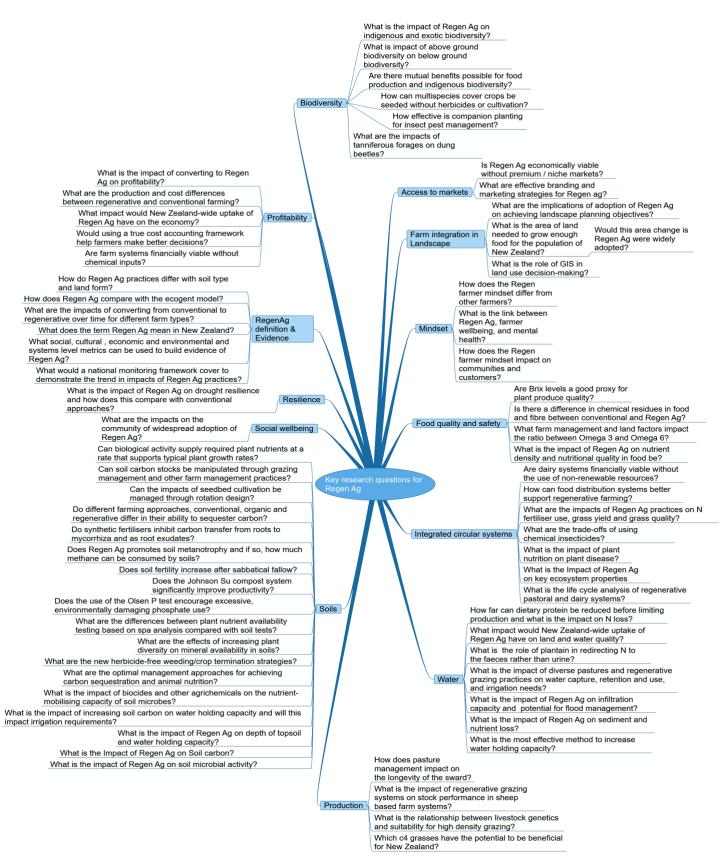



Figure 12. Research questions put forward by RA practitioners in NZ.

3 What are the knowledge gaps for RA in NZ and what scientific metrics are needed?

We assembled a consortium of 50-plus scientists and experts, drawn from multiple NZ research organisations, independent researchers and consultants. Multi-disciplinary teams were organised to cover most of the research topics identified by our multiple research needs analyses. Figure 13 presents a roadmap to areas of research explored by this consortium of experts, and how these relate to the research needs identified above in Section 2 ^{23; 25; 31; 33; 35; 52; 89; 90; 97; 126; 147; 150; 151}.

RESEARCH TOPICS EXAMINED

- and their relevance to RA research needs identified in this project.



RESEARCH NEEDS OF REPRESENTATIVES OF FOUR DIFFERENT NZ AG SECTORS (LISTED BY IMPORTANCE)						
01	Impact on waters	08	Resilience to extreme weather			
02	Food quality and safety	09	Accountability in food systems			
03	Farmer empowerment and mindset	10	Premium market access			
04	Animal welfare in pastoral systems	11	Seed contaminations in arable systems			
05	Long-term viability of whole systems & stewardship (impact of reducing inputs, financial	12	Configuring landscape for native Biodiversity			
	(impact of reducing inputs, financial resilience, climate change resilience, next generation legacy, etc)		Farmer network			
06	On-farm total total (all Taxa) biodiversity	14	Profitability			
07	Soil Carbon	15	Enjoyment in farming			
	RESEARCH NEEDS OF					
A	Access to markets	н	Profitability			
B	Biodiversity	1	RA definition and evidence			
c	Farm integration in landscape	J	Resilience			
D	Food quality and safety	к	Social wellbeing			
E	Integrated circular systems	L	Soils			
F	Mindset	M	Water			
G	Production / productivity					
RESEARCH NEEDS OF REPRESENTATIVE PROFESSIONALS FROM THE NZ WIDER AGRIFOOD SYSTEM (LISTED ALPHABETICALLY)						
(i)	Data and customised practice different NZ sectors and soils					
(ii)	Evidence for claimed environmental, social and economic benefits					
(iii)	RA as an opportunity to increase value of NZ exported produce					
(iv)	RA boundaries / continuum between RA and "conventional" management					
(v)	RA certification / verification frameworks and requirement for a definition of RA (or not)					

Figure 13. Research topics examined and their relevance to the research needs identified in this project.

Each team has summarised the claims made by RA practitioners for their particular topic of expertise and have identified the key knowledge gaps that will need to be filled for these claims to be tested. In addition, each team has also made some recommendations on relevant sets of indicators and experimental approaches/methods that can be deployed to test these claims ^{23; 25; 31; 33; 35; 52; 89;} 90; 97; 126; 147; 150; 151

Table 6 below lists the knowledge gaps identified by these teams of experts. Further information (Fact sheets and topic reports) can be found at <u>https://ourlandandwater.nz/regenag and/or https://www.landcareresearch.co.nz/publications/regenag</u>.

Topics not covered or only partially covered: 9, 11, 13, 5, E, I, K, (i), (iv), (v)

Table 6: Knowledge gaps for RA in NZ as identified by a consortium of >50 scientists and experts in each topic covered.. Further information can be found at: <u>https://ourlandandwater.nz/regenag and/or https://www.landcareresearch.co.nz/publications/regenag</u>.

Farm economics ¹⁴⁷		Overseas market potential ¹⁴⁷
 How well do RA farming systems perform farm surplus)? How do RA farming system compare to compare to compare to compare the compare to compare the comparement of the	 e.g. EFS = economic Which overseas markets have the potential to offer a regenerative premium? What are the views of the food/beverage/fibre and policy sectors within these markets? What are the consumer's views of RA within these markets? What needs to be delivered/changed to meet market expectations?) on EFS? 	
Freshwater outcomes ²⁵	Soil health ¹⁵¹	Biodiversity ^{31; 126}
 What is the variability in the quantitative freshwater indicators with greenhouse ga and carbon dioxide), farm nutrient retent farm practices? What are the impacts of RA farming prac biophysical domains through time and at scale? Errors of measurements for the methodo collect high resolution data, for telemetry processing need to be evaluated, and the modelling of hydrological and biogeoche assessed. 	 ases (nitrous oxide ion and regenerative itices across a sub- catchment logies employed to y and for data can RA improve the water cycle, a Can RA improve the water cycle, a Can RA improve mineral stoichiom What mechanisms or drivers lead structure under RA? Can RA enhance biological activity what impact on the 	 Does RA increase both native and total biodiversity outcomes? What are the linkages between practices and biodiversity outcomes in different contexts (e.g. ecoregions)? Could RA have any unintended negative biodiversity outcomes? What landscape configuration of RA farming systems promote native biodiversity and ecosystem resilience? Can changes in indicators of biodiversity (e.g. native birds, insects, spiders) be used to predict the trajectory of NZ farming systems towards increased ecosystem health? What are the opportunities for upscaling NZ's biodiversity
Adaptation to environmental change ⁹⁰	Resilience to drought and flood ³⁵	GHG ⁸⁹
 Do RA farming system provide greater ac compared to other farming systems in co context (climate, soil type, topography, b What novel ecosystem services, if any, minear future from RA farming systems in N Can RA contribute to the understanding centric and eco-centric adaptation service NZ? 	 flood compared to current manag field, farm and landscape scales? What mechanisms underpin differ between RA and current systems? 	ement practices atCan RA substantially reduce nitrous oxide emissions for soils?ences in resilienceDo ruminants managed under RA emit substantially less

Animal welfare ⁵²	Farmers' wellbeing 23	Food quality and safety ⁹⁷
 Animal welfare challenges with wintering Livestock: Can RA offers solutions? Or contribute to developing new solutions? Solutions have to be tailored to each NZ regions as constraints differ. Animal management that sustains purity of Freshwater: can RA offer solutions to maintaining ecological integrity of wetlands, riparian strips and freshwaters, and enhance animal welfare at the same time? Disease: Are animals in RA farms less affected by disease? Answering this question would also contribute to developing comprehensive national disease surveillance and treatment programmes to appropriately inform 'healthy animal' accreditation programme. Recovery from stressors post-calving/lambing: Are animals under RA recovering better/faster from reproductive events? Feeding value of multispecies pastures/crops: How does this match the nutrient requirements of the animal, and does the 	 What are the impacts of RA adoption on farmers' wellbeing? Do these impact change based on the timing of adoption (as early innovator, early adopter, follower or laggard)? What are the impacts of RA adoption on the wellbeing of members of the farmer's family? What motivates a farmer to adopt/transition to RA? What social wellbeing incentives drives transitioning to regenerative agriculture? Do RA practitioners differ from other farmers in their 'mental models, worldviews, and cultural norms'? Does the adoption of RA impact on farmers' mental models, worldviews, and cultural norms? What is the role and the need for network effects among farmers in regenerative agriculture? Do farm families' intergenerational transition processes change after adoption of regenerative agriculture? 	 There is scant data on the impact of RA on food quality. Specific food-related knowledge gaps can be pinpointed based on the potential (claimed) impacts of RA on ecosystem: Does RA increase protein contents? What is the impact of RA on other N-rich compounds? Does RA improve mineral concentration/"balance" in produce? What is the impact of RA on the 'dilution effect' (i.e. nutrient concentration versus yield)? How does RA impact on temperature-sensitive compounds? (e.g. vitamins) Do companion plants affect the nutritional qualities of crops/forage? Much research is still needed to confirm, quantify and understand the link between plant diversity and food quality. How does RA impact on food mineral content? Does RA cause unintended plant uptake of excess/harmful nutrients?
 grazer'. ONE WHENUA, ONE HEALTH framework ³³ Current industry KPIs to assess farming systems reflect business, farm ecosystem and animal health and wellbeing. KPIs reflecting connectiveness between farms, public health and catchment's wellbeing outcomes need to be developed to enable assessments of RA over the long-term and at larger scale (e.g. catchment). Baseline assessments of nature based services are lacking. How can regulatory design of land use change and agricultural policies respect and draw upon Māori worldview and knowledges systems of whenua-based interconnectivity? 	 Does a farmer's "social identity" or "sense of self" change after adoption of regenerative agriculture? Productivity ¹⁵⁰ What are the grazing principles in highly diverse pasture swards, e.g. how selective and competitive grazing affects pasture performance including feeding and nutritive values? How do young animals/low social order animals in mixed age/species livestock flocks/herds perform in terms of animal production? How is productivity of regenerative systems influenced by adverse events in comparison to conventional systems, including resilience and persistence? What are the impacts of farm management (diverse pastures/cover-crops/bio-stimulants) on product quality (meat/milk/wine) and quantity? What is the potential for use of Brix measurements (e.g. determine the susceptibility of plants to insect pests)? Key knowledge gaps in our understanding of soil-plant-animal interactions in RA systems, in particular impacts of soil biological health on plant performance. Impact and trade-offs of different management on productivity and relationship with other farm indicators (e.g. farm profitability, food nutrient density and on-farm nutrient use efficiency, water use efficiency and greenhouse gas mitigation). 	

4 Research designs

4a Urgency, relevance, impact and legitimacy/credibility

The COVID-19 pandemic has exposed the fragility of food systems. [...]. The nature and gravity of the challenges linking agriculture and food value chains to diets, health and planetary ecosystems can no longer be ignored — the case for fundamental transformation of food systems is now irrefutable. Achieving transformation will require a major shift in mindsets — especially regarding possible futures versus the status quo, and roles and responsibilities of public sector actors versus businesses in shaping dietary demand. Food systems contribute to economic prosperity, human health, and planetary health, and getting all three right matters. They are interlinked, exerting considerable influence on each other."

Webb, P., Benton, T.G., Beddington, J. et al. The urgency of food system transformation is now irrefutable. Nat Food 1, 584–585 (2020).

The future of the NZ food system is intimately linked to transformation of agriculture and food value chains at the global scale. Working with such system problems requires different approaches ³⁷, where researchers intend to create change ¹²⁰ and shift to being active contributors to a social process of tackling real-world problems ¹³⁹. Because researchers are themselves part of the affected system, the problems they investigate are not neutral objects of inquiry ¹⁴¹. The values, individual context and worldviews of the individuals and institutions involved influence how such topics are researched, and how data and worldviews interact when testing a particular practice to assess its effect, validate its usefulness or change it. (Figure 14).

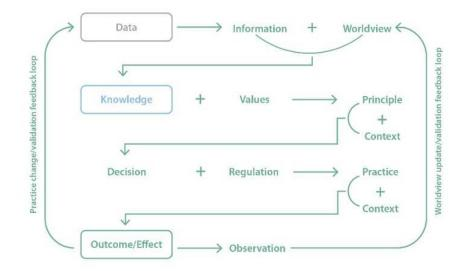


Figure 14. The link between data, information, knowledge/worldview and the testing of practices in order to assess its effect, validate its usefulness or change it.

These approaches, where researchers intentionally seek to create change, are the essence of transdisciplinary research, which underpins innovation strategies such as, for example, co-innovation and farm system research. Transdisciplinary research seeks to braid together multiple knowledge streams ⁸⁴, including indigenous/local knowledge, western sciences, collaborative adaptive management, and relevant forms of citizen science, such as farmer science ⁸⁰. In this process, farmer experience, scientific understanding and, when appropriate, mātauranga Māori are linked. Transdisciplinary research also embeds integration and learning, relies on and promote adaptive processes and behaviours/mindset at individual and organizational level, and builds implementation pathways into the research itself ^{11; 17; 69; 120; 124; 139; 140; 175}.

At the core of transdisciplinary research is the intent to consider multiple type of evidence as 'data' and to acknowledge the importance of context and values for the translation of data into knowledge, to then inform the testing of practice and its validation or change.

4b Lessons from overseas research in RA ⁵⁵

Transdisciplinary research has already been applied overseas to RA ^{82; 167}. These researchers have highlighted the tension between research experiments that meticulously control for certain variables and the desire to adapt in real time to the living systems that constitute one's farm and one's primary business. When this tension is resolved entirely in favour of the scientific preference, the results are suboptimal ^{20; 168; 169}.

Experienced RA practitioners, such as US ranchers implementing adaptive multi-paddock grazing, may realise, mid-experiment, that a variable must change to allow for optimal outcomes. RA research must accommodate this sort of agile response or risk being irrelevant to the real world.

Scientists with decades of experience in RA research recommend to:

- Work with successful commercial farms managed under RA over multiple years and that are in a new 'equilibrium state' without a legacy of previous management ¹⁶⁶.
- Collaborate with RA practitioners that have achieved superior economic returns via improved biophysical environments, because they can demonstrate the three-part components of operational sustainability: ecological, economic and social ³⁶.
- Embed research collaboration with leading RA practitioners from conception to dissemination. This (i) addresses questions at commercial farm scale; (ii) uses a whole-system framework to integrate component science elements; (iii) incorporates proactive management under changing circumstances; (iv) identifies emergent properties and unintended consequences; and (v) provides research information to managers ¹⁶⁷.
- Include a thorough selection process for the study location to discover which practices are or have been used and which inputs applied. This selection process is both critical and resource intensive (Teague, Lundgren, Grelet pers. comm.).
- Combine approaches incrementally: (i) detailed field studies where no experimental treatment is applied other than the farm management, (ii) embedded small-scale experiments in the context of the targeted management options, (iii) simulation / modelling approaches ^{70; 71; 103; 132; 168; 177}.

4c Different approaches to transdisciplinary research in the context of RA ⁵³

Relevant RA research designs fall into two broad categories:

- without deliberate intervention (i.e. no imposed research treatment 'natural experiments').
- with deliberate intervention (i.e. research treatment imposed, including farm system research, on-farm plot trials and other experimental approaches (glasshouse, lab, etc.).

Within both categories, research designs can be optimised to accelerate feedback loops between science and food systems change.

Natural experiments - no deliberate intervention

In natural experiments, living systems are neither controlled nor manipulated by the research team other than via site selection ³⁴. This approach is common when complexity is an inherent part of the system, or when manipulations are unethical or unaffordable; for example, in community ecology ³⁴, public health ²⁸, or social policy assessment ²⁷.

A natural experiment approach can be used to study, for example, the impact of RA on freshwater ecosystems, biodiversity, social and farmer wellbeing, marketability of RA produce, economic impact of RA on farm businesses and enquiries about emerging novel adaptations services (i.e. emerging ecosystem services enabling adaptation to future climate).

Natural experiments also include pairwise comparative approaches, where farms that have been managed under RA for multiple years are compared with adjacent farms, to assess the impact of RA on soil C stocks, GHG emissions, soil health, resilience to drought and flood, soil N and P stocks.

Long-term monitoring of commercial farms, including whole-of-system case studies, are a type of natural experiment, best suited to investigating transition dynamics (e.g. the transition from current agriculture to RA).

Research with deliberate intervention

Research approaches that include a deliberate manipulation of the system by the research team are used to establish cause and effect (e.g. when a study seeks to assess the effect of a particular practice and seeks to decipher the mechanisms underpinning the response). One such approach is farm system research which seeks not only to understand the behaviour of whole farming systems, but also to test, optimise or develop farming practices drawing on close partnership between scientists and producers. Below are examples of study methods employed in farm system research:

Modelling	Systems experiments	Economic research & evaluation
Partner farms	On-farm experimentation	Survey & scientific data analysis
Case studies	Adoptability assessment	Demonstration
System design	Impact evaluation studies	Co-designed pairwise comparisons (within farm)
Social research	Targeted component research	Co-designed pairwise comparisons (between neighbour farms)

Farm system research is transdisciplinary by nature. It is the approach of choice for producers willing to trial RA and seeking to quantify outcomes in collaboration with scientists. Farm system research is also particularly suitable to test the impact of RA on productivity.

Experimental approaches including plot trials, glasshouse experiments and lab experiments could also be co-developed by farmers/RA practitioners and scientists, to answer both cause-effect and mechanistic questions e.g. about soil health, the effects of bio-stimulants, the relationship between forage diversity and animal welfare.

Different approaches to data acquisition to accelerate feedback loops between science and food systems change

The June 2020 analysis of "The Future of Food & The Primary sector: The Journey to sustainability"¹² emphasised that a transformation of the NZ food system (as opposed to incremental changes) is *needed* to "fulfil [the] rapidly evolving market and societal demands". Of the eight fundamental changes identified in this analysis, four involved transformation related to the relationship between consumers and food produce: (i) finding ways to move exports up the food-value chain, (ii) stimulating changes towards healthier, more sustainable diets, (iii) responding to consumer preferences and market demand and (iv) accommodating issues relating to food sovereignty and healthy food access.

Interest in RA is rising nationally and overseas, and uptake among farmers is increasing. This rise in interest is driven by multiple RA narratives. RA is proposed as a solution to urgent systemic problems linked to agriculture and food systems such as climate change, biodiversity loss, declining water quality, the health of freshwater ecosystems, the wellbeing crisis in rural and farming communities ^{51;} ^{57; 79; 105; 122; 143; 153; 162; 173} – and this list is not exhaustive. Other RA narratives include its role in the decentralisation of food systems and in restoring local food sovereignties ^{1; 61; 98; 145} and its perceived potential to secure additional overseas premium and niche markets ^{44; 94} which is significant for NZ, given the contribution of food and fibre exports to its GDP. It is reasonable to hypothesise that if at least some of RA claims were proven true, and consumer awareness about RA continued to increase both nationally and overseas, the buying behaviour of consumers might change and trigger a feedback loop between consumers, the media, marketers, scientists and producers – each of which has the potential to accelerate practice change at all levels of the food system and promote the four essential transformations highlighted by the June 2020 report ¹².

We posit that direct data-based feedback loops between consumers, producers and scientists, where the collection, sharing and interpretation of data is not *primarily* mediated by scientists, but is on the contrary collaboratively mediated by producers, scientists and market representatives, would be more effective at enabling this direct feedback loop, and all four transformations. Such approach could also contribute to increasing NZ national capacity for monitoring changes in the environment, which was recently identified as a major failing of environmental research in NZ ¹³⁷.

At the core of RA is a commitment to system transformation, improved environmental outcomes and the production of high value food and fibre produce (e.g. nutrient-density). We posit that RA research can draw upon this commitment and be designed to include the development of scalable environmental monitoring capacities within the farming community. These capacities include, for example, remote or proximal sensing technologies, and/or phone applications designed to enable data capture by the farmers/growers themselves. The development of these farmer-enabled capacities could support both an increase in national environmental monitoring capacity at high spatial and temporal resolution, and a data-driven feedback loop between producers and consumers. This feedback loop would serve four purposes:

1. Testing RA claims and validating/modifying current RA narratives – if co-designed with brands/marketers, can immediately trigger a shift of exports up the food-value chain by meeting consumers' expectations for outcome verifications.

2. Assessment of RA outcomes on-farm – if co-designed with producers, can result in immediate, highly efficient incentive for practice validation or change, as well as data for traceability, certification or outcome verification schemes.

Should RA claims be proven true:

3. Showcasing of RA aspirations (including aspirations of RA producers as well as aspirations from the wider community of support for RA) – as direct exposure to data about food quality and environmental outcomes emerge, consumers are better informed and might be stimulated to adopt healthier, more sustainable diets.

4. Enabling consumer behaviour changes driven by both consumer-pull and producer-pull approaches.

Finally, should RA claims be proven true, systems, structures and incentives that will enable or support RA will need to be identified (but this is beyond the scope of this paper and supporting documentation).

5 Recommendations for RA research

5a Research topics

- Stakeholders' research needs
 - Representatives of four NZ major ag sectors are asking for research on how RA impacts (1) Freshwater outcomes; (2) Food quality and safety; (3) Farmer empowerment and mindset; (4) Long-term viability of whole systems; (5) Animal welfare; (6) On-farm all taxa (total) biodiversity and (7) Soil carbon. They also asked researchers to assess how RA might increase (8) resilience; (9) accountability in our food systems and (10) access to premium/niche markets.
 - In addition to the above, representatives from the RA community highlight the need for scientific studies on how RA affects (11) soil health; (12) profitability and production; and (13) whole-of-system environment, social and economic outcomes at farm-scale.
 - Professionals in the wider agri-food system further want (14) data to de-risk investment and transition to RA; (15) 'conventional-style' practice guides for RA, customised for different sectors and NZ contexts; (16) an understanding of the 'RA continuum' and (17) clarity around the need for a definition/certification for RA (or the lack thereof).
- RA research would ideally focus on established RA commercial farms successfully managed under RA principles for multiple years, as well as transition case-studies.

5b Research designs/methods

- Use pairwise comparative approaches with sufficient level of replication for investigating biophysical attributes. Pairwise comparisons can be made between RA and neighbouring farms or between RA managed paddocks and controlled neighbouring paddocks in transition casestudies. They must be well replicated, designed to include strict pairing criteria, and tailored to the topic of enquiry.
- Use long-term time-series (preferentially 5+ years) across networks of unpaired sites including both RA farms and farms that deploy conventional/best practice management. These time-series must build on adequate baselining and include sufficient numbers of farms to detect any management-driven change versus inherent site-to-site variability. Such designs are particularly suitable when (i) pairing is unfeasible and (ii) to investigate biophysical attributes that operate at scales larger than the farm (e.g. some aspects of freshwater and biodiversity outcomes including land – water and practice – biodiversity interactions).
- To investigate socio-economic attributes, including motivation for RA uptake, use surveys or similar large-scale methods with large representative samples of population or businesses, and smaller, carefully selected, representative samples of individuals or businesses when using other qualitative methods such as interviews.
- Use farm system research approaches and deploy the 'Observe-Learn-Test' scientific principle to
 investigate the impact of individual RA practices on farm performance, when those are being
 applied as part of a whole-of-system shift to regenerative farm management, and for deciphering
 interactions between multiple practices that are either implemented simultaneously or
 sequentially. Research projects that will focus on the impact of individual RA practices without
 accounting for other system change will provide limited insights about the overall impacts of RA
 management.

- Use farm system research approaches to assess the impact of RA on productivity and on the circular integration of resources within the farm to support its long-term viability.
- Life cycle analyses will be essential to assess farm nutrients, carbon and GHG footprints (not covered here).
- Economic assessments offer limited insight if they do not account for increase or decrease in natural capital. Natural capital valuation and/or true cost accounting are therefore strongly recommended for assessing the full economic impact of RA.
- Datasets should include benchmarked metrics of significance to a combination of producers (RA and others) and scientists, as well as consumers.
- Use modelling approaches e.g. scenario analysis, multilayer network modelling and machine learning where relevant – to integrate results obtained from measurements taken at multiple scales and on multiple outcomes, and to describe/predict whole-of-system present and future state.
- Pathways to building evidence could ideally combine (i) fast, affordable, scalable observations at high spatial and temporal resolution (e.g. using sensing technology), (ii) on-the-ground-precise scientific observations, (iii) farmers' observations (e.g. app-based farmer-driven data capture) and (iv) modelling/machine learning outputs. The integration of all four pathways is particularly suited to investigating freshwater and biodiversity outcomes and has the potential to enable direct feedback among farmers/growers, scientists, and consumers and to contribute to a national effort in environmental monitoring.

5c Research that supports system change

- Adopt transdisciplinary research approaches where farmers, educators, scientists, representative of regulatory bodies as well as representative of the supply and value chains (e.g. brands, retailers lor other marketing companies with influence on consumers) are involved.
- Collaborate with RA practitioners who have demonstrated improvement in environmental and economic outcomes and are held in high regards by their community of practice (thereby indirectly demonstrating successful social outcomes).
- Collectively maximise synergy and complementarity of topics and methods, adopting some common metrics to allow comparability of results, including metrics benchmarked and relatable to producers (farmers and growers), especially to those already adopting RA. Different research projects will be needed for different key knowledge gaps and to provide complementary outputs. Promote processes that enable data acquisition, interpretation and dissemination that is jointly undertaken by farmers/growers, scientists and representatives of the market.
- Focus research efforts on areas or communities where the most gains might be had from RA (e.g. where environmental constraints, such as drought, are the most extreme, where surface erosion is the most severe, where local socio-political contexts already promote rapid change in land management).
- Promote research project leadership that is adaptive, agile, committed to outcomes, and motivated to operate for the common good of NZ, and operate from the Māori principle of Whakamana – Manaaki (i.e. to maintain and uplift the mana of all parties in the ecosystem). That might mean sharing both power and resources.

5d Concluding recommendations

There is an pressing need and demand to test the claims made by RA proponents using robust scientific methodology. Bearing in mind (1) the cost of research and the limited funds available, (2) the increased uptake of RA practices amongst the NZ farming community, regardless of whether these practices have or not been tested by NZ scientific institutions and (3) the call for an urgent transformation of the NZ food system, all whilst honoring and promoting food sovereignty and iwiled tikanga approaches to land management, we recommend that RA research be designed to:

- 1. Prioritise mātauranga Māori-led research approaches where and when relevant.
- 2. Test and explain RA claims (or invalidate them to prevent unintended negative consequences).
- 3. Inform/support change to NZ agriculture and food system by:
 - a. Informing/supporting farmers through transition to RA or adaptation of RA to NZ, starting with RA practices that have scientific validity (e.g. increased ground cover, increased biodiversity, reduced use of pesticides, and many others);
 - b. Using research findings to inform RA narratives specific to NZ;
 - c. Accelerating data-based feedback between scientists, consumers and farmers/growers;
 - d. Building capacity and skills especially with regards to national environmental monitoring and holistic approaches to scientific enquiries.

The success and impact of RA research on the NZ agri-food system can be accelerated by it being undertaken in an adaptive, transparent and agile manner in genuine partnership with iwi, successful RA practitioners, the wider farming communities, industry and decision-makers, scientists, and representatives of market/brands to promote rapid uptake of research findings by both consumers and producers.

6 References

- Anderson MD, and Rivera-Ferre M. 2021. Food system narratives to end hunger: extractive versus regenerative. *Current Opinion in Environmental Sustainability* 49:18-25. 10.1016/j.cosust.2020.12.002
- Anon. 2020. EU taxonomy for sustainable activities. Available at https://ec.europa.eu/info/business-economy-euro/banking-and-finance/sustainable-finance/eutaxonomy-sustainable-activities_en (accessed 19 December 2020).
- Anon. 2020. Miraka dairy company and Lincoln University link up. Available at https://www.stuff.co.nz/waikato-times/news/123716197/miraka-dairy-company-and-lincolnuniversity-link-up (accessed December 12 2020).
- Anon. 2020. Principles for digital development. Available at https://digitalprinciples.org/principles/ (accessed 19 December 2020).
- 5. Anon. 2020. Quorum Sense: NZ's Regenerative Farming Network. *Available at https://<u>www.quorumsense.org.nz/</u>* (accessed 19 December 2020).
- Anon. 2020. Regen Agriculture a Rehash? Available at https://www.rnz.co.nz/national/programmes/countrylife/audio/2018774717/regen-agriculture-arehash (accessed 19 December 2020).
- 7. Antonelli A, Humphreys AM, Lee WG, and Linder HP. 2011. Absence of mammals and the evolution of New Zealand grasses. *Proceedings of the Royal Society B: Biological Sciences* 278:695-701. doi:10.1098/rspb.2010.1145
- 8. Averill C, and Waring B. 2018. Nitrogen limitation of decomposition and decay: How can it occur? *Global Change Biology* 24:1417-1427. 10.1111/gcb.13980
- 9. Awatere S, Mika J, Hudson M, Pauling C, Lambert S, and Reid J. 2017. Whakatipu rawa ma ngā uri whakatipu: optimising the "Māori" in Māori economic development. *AlterNative: An International Journal of Indigenous Peoples* 13:80-88. 10.1177/1177180117700816
- 10. B+L, and MIA. 2020. Blueprint for partnership with the New Zealand Government. Joint B+LNZ and MIA Manifesto 2020. Beef+Lamb New Zealand, and, Meat Industry Association. p 40. https://beeflambnz.com/sites/default/files/news-docs/BLNZ-Manifesto-2020.pdf
- 11. Bammer G. 2013. Disciplining Interdisciplinarity Integration and Implementation Sciences for Researching Complex Real-World Problems. Acton, ACT, Australia: Australian National University Press. p 496. 10.22459/DI.01.2013
- 12. Bardsley A, Coates B, Goldson S, Gluckman P, and Kaiser M. 2020. The future of food & the primary sector: The journey to sustainability. Auckland, New Zealand: Koi Tū: The Centre for Informed Futures. p 18. https://informedfutures.org/the-future-of-food-the-primary-sector/
- 13. Barnes AD, Scherber C, Brose U, Borer ET, Ebeling A, Gauzens B, Giling DP, Hines J, Isbell F, Ristok C, Tilman D, Weisser WW, and Eisenhauer N. 2020. Biodiversity enhances the multitrophic control of arthropod herbivory. *Science Advances* 6:eabb6603. 10.1126/sciadv.abb6603
- Basher LR. 2013. Erosion processes and their control in New Zealand. In: Dymond JR, ed. *Ecosystem services in New Zealand* Lincoln, New Zealand: Manaaki Whenua Press, 363-347. 10.7931/DL1DW2
- 15. Bee JN, Tanentzap AJ, Lee WG, Lavers RB, Mark AF, Mills JA, and Coomes DA. 2011. Influence of foliar traits on forage selection by introduced red deer in New Zealand. *Basic and Applied Ecology* 12:56-63. 10.1016/j.baae.2010.09.010
- 16. Belliss S, Pairman D, Dymond J, Amies A, Zoerner J, Shepherd J, and Drewry J. 2019. Identification of high-risk agricultural activities: National mapping of the location, scale and extent of winter forage cropping and intensive grazing on hill country land Lincoln, New Zealand: Manaaki Whenua – Landcare Research. p 63.

https://www.mfe.govt.nz/sites/default/files/media/Fresh%20water/identification-of-high-risk-agricultural-activities-on-hill-country-land.pdf

- 17. Bennich T, Maneas G, Maniatakou S, Piemontese L, Schaffer C, Schellens M, and Österlin C. 2020. Transdisciplinary research for sustainability: scoping for project potential. *International Social Science Journal*. 10.1111/issj.12245
- Blaschek M, Roudier P, Poggio M, and Hedley CB. 2019. Prediction of soil available waterholding capacity from visible near-infrared reflectance spectra. *Scientific Reports* 9:12833. 10.1038/s41598-019-49226-6
- Botha N, Coutts J, and Roth H. 2008. The role of agricultural consultants in New Zealand in environmental extension. *The Journal of Agricultural Education and Extension* 14:125-138. 10.1080/13892240802019147
- 20. Briske DD, Derner JD, Brown JR, Fuhlendorf SD, Teague WR, Havstad KM, Gillen RL, Ash AJ, and Willms WD. 2008. Rotational grazing on rangelands: Reconciliation of perception and experimental evidence. *Rangeland Ecology & Management* 61:3-17. 10.2111/06-159R.1
- 21. Brklacich M, Bryant CR, and Smit B. 1991. Review and appraisal of concept of sustainable food production systems. *Environmental Management* 15:1-14. 10.1007/BF02393834
- 22. Brown P, and Roper S. 2017. Innovation and networks in New Zealand farming. *Australian Journal of Agricultural and Resource Economics* 61:422-442. 10.1111/1467-8489.12211
- 23. Burns E, Doolan-Noble F, and Stanley-Clarke N. 2021. Regenerative agriculture and farmer wellbeing. Topic Report – assessing the impact of regenerative agriculture in New Zealand. *In review.*
- 24. Carney G, and Takoko M. 2010. Te Waka Kai Ora. Hua Parakore Verification System. Ministerial Briefing Prepared by Te Waka Kai Ora.
- 25. Conland N, Rissman C, Dewes A, Stephens T, and Baisden T. 2021. Determination of changes in freshwater outcomes under regenerative land practices. Topic Report assessing the impact of regenerative agriculture in New Zealand. *In review*. https://ourlandandwater.nz/regenag https://www.landcareresearch.co.nz/publications/regenag
- Cotrufo MF, Ranalli MG, Haddix ML, Six J, and Lugato E. 2019. Soil carbon storage informed by particulate and mineral-associated organic matter. *Nature Geoscience* 12:989-994. 10.1038/s41561-019-0484-6
- 27. Craig P. 2017. Natural experiments and observational studies: where and how should we draw the line? *European Journal of Public Health* 27. 10.1093/eurpub/ckx187.816
- 28. Crane M, Bohn-Goldbaum E, Grunseit A, and Bauman A. 2020. Using natural experiments to improve public health evidence: a review of context and utility for obesity prevention. *Health Research Policy and Systems* 18:48. 10.1186/s12961-020-00564-2
- 29. Cuttance J. 2020. Fad or future? *Available at https://nzfarmlife.co.nz/fad-or-future/* (accessed 19 December 2020).
- 30. Dahlberg KA. 1994. A transition from agriculture to regenerative food systems. *Futures* 26:170-179. 10.1016/0016-3287(94)90106-6
- 31. Davidson M, Minor M, and Todd J. 2021. Approaches for using terrestrial macrofauna invertebrates as indicators of agricultural land management practices. Topic Report assessing the impact of regenerative agriculture in New Zealand. https://ourlandandwater.nz/regenag https://www.landcareresearch.co.nz/publications/regenag
- 32. Derpsch R, Friedrich T, Kassam A, and Hongwen L. 2010. Current status of adoption of no-till farming in the world and some of its main benefits. *International Journal of Agricultural and Biological Engineering* 3:1-25. 10.3965/j.issn.1934-6344.2010.01.001-025
- 33. Dewes A, and Tapsell P. 2021. One World, One Health: a farming policy framework that provides for humanity. Topic Report assessing the impact of regenerative agriculture in New Zealand. *In review.* https://ourlandandwater.nz/regenag
 - https://www.landcareresearch.co.nz/publications/regenag
- 34. Diamond JM. 1983. Ecology: Laboratory, field and natural experiments. *Nature* 304:586-587. 10.1038/304586a0
- 35. Donovan M, Orwin K, Roudier P, and Belliss S. 2021. Quantifying resilience to drought and flooding in agricultural systems. Topic Report assessing the impact of regenerative agriculture

in New Zealand. https://ourlandandwater.nz/regenag https://<u>www.landcareresearch.co.nz/publications/regenag</u>

- 36. Douwe Van Der Ploeg J, Verschuren P, Verhoeven F, and Pepels J. 2006. Dealing with novelties: a grassland experiment reconsidered. *Journal of Environmental Policy & Planning* 8:199-218. 10.1080/15239080600915568
- Duncan R, Robson-Williams M, Nicholas G, Turner JA, Smith R, and Diprose D. 2018.
 Transformation is 'experienced, not delivered': Insights from grounding the discourse in practice to inform policy and theory. *Sustainability* 10:3177. 10.3390/su10093177
- Dungait JAJ, Hopkins DW, Gregory AS, and Whitmore AP. 2012. Soil organic matter turnover is governed by accessibility not recalcitrance. *Global Change Biology* 18:1781-1796. 10.1111/j.1365-2486.2012.02665.x
- 39. Dymond J, Ausseil A-GE, Peltzer DA, and Herzi A. 2014. Sinking prospect: Oil rigs and greenpeace in the north sea. *The Solutions Journal* 4:69-74. https://www.thesolutionsjournal.org/node/23964
- 40. Eastern Institute of Technology. 2020. Fees-free Programs, Mahinga Kai te Hoata. *Available at https://www.eit.ac.nz/subject-areas/fees-free/* (accessed October 2020).
- 41. Edmeades DC. 2020. RA 20 virus danger to NZ farming. *Available at https://<u>www.ruralnewsgroup.co.nz/rural-news/rural-opinion/ra-20-virus-danger-to-nz-farming</u> (accessed 19 December 2020).*
- 42. FAO. 2020. FAO soils portal. *Available at <u>http://www.fao.org/soils-portal/data-hub/soil-maps-</u> <u>and-databases/global-soil-organic-carbon-map-gsocmap/en/</u> (accessed 19 December 2020).*
- 43. Fischer J, Abson DJ, Butsic V, Chappell MJ, Ekroos J, Hanspach J, Kuemmerle T, Smith HG, and von Wehrden H. 2014. Land sparing versus land sharing: Moving forward. *Conservation Letters* 7:149-157. 10.1111/conl.12084
- Flaws B. 2020. \$390k funding boost for research into market potential of regenerative agriculture. *Available at https://www.stuff.co.nz/business/farming/122645333/390k-funding-boost-for-research-into-market-potential-of-regenerative-agriculture* (accessed 18 February 2020).
- 45. Fonterra. 2020. New Zealand's first carbonzero milk. *Available at https://<u>www.fonterra.com/nz/en/our-stories/articles/new-zealands-first-carbonzero-milk.html</u> (accessed 19 December 2020).*
- 46. Forsyth DM, Wilmshurst JM, Allen RB, and Coomes DA. 2010. Impacts of introduced deer and extinct moa on New Zealand ecosystems. *New Zealand Journal of Ecology* 34:48–65. https://newzealandecology.org/nzje/2913
- 47. Francis CA, Harwood RR, and Parr JF. 1986. The potential for regenerative agriculture in the developing world. *American Journal of Alternative Agriculture* 1:65-74. 10.1017/S088918930000904
- 48. Fraser PM, and Lawrence-Smith EJ. 2019. Are management practices affecting the state of arable soils in New Zealand? . FAR Conference 'Research Leading Change'. Lincoln, Canterbury, New Zealand. p 9.
- 49. Gibb JG. 1978. Rates of coastal erosion and accretion in New Zealand. *New Zealand Journal of Marine and Freshwater Research* 12:429-456. 10.1080/00288330.1978.9515770
- Goldson SL, Bourdôt GW, Brockerhoff EG, Byrom AE, Clout MN, McGlone MS, Nelson WA, Popay AJ, Suckling DM, and Templeton MD. 2015. New Zealand pest management: current and future challenges. *Journal of the Royal Society of New Zealand* 45:31-58. 10.1080/03036758.2014.1000343
- 51. Greenpeace. 2020. The regenerative farming revolution. *Available at https://<u>www.greenpeace.org/new-zealand/campaign/regenerative-farming-revolution/</u> (accessed 19 December 2020).*
- 52. Gregorini P, Griffin F, Gregory R, Buckley M, and Gordon I. 2021. Animal welfare in pastoral systems of New Zealand. Topic Report assessing the impact of regenerative agriculture in New Zealand. *In review.* https://ourlandandwater.nz/regenag https://www.landcareresearch.co.nz/publications/regenag

- 53. Grelet GA, Merfield CN, Robson-Williams M, Pinxterhuis I, Dynes R, Bryant R, and Teague R. 2021. Research approaches relevant to regenerative agriculture. Topic Report – assessing the impact of regenerative agriculture in New Zealand. *In review*. https://ourlandandwater.nz/regenag https://www.landcareresearch.co.nz/publications/regenag
- Grelet GA, Robson-Williams M, Calhoun N, Vernon J, Mair J, Van Elst I, Hiscoke G, and Lang S.
 2021. Introduction to the project and NZ context. Topic Report assessing the impact of regenerative agriculture in New Zealand. *In review*. https://ourlandandwater.nz/regenag https://www.landcareresearch.co.nz/publications/regenag
- 55. Grelet GA, Robson-Williams M, Price R, Mellor R, Kirk N, Buckler M, Griffin F, Barry M, Kerner W, O'Connell S, Horrocks A, Fraser T, and Lang S. 2021. Perspectives on 'regenerative outcomes' and associated research needs: insights from consultation with participants in four sectors – arable, dairy, sheep & beef, and viticulture. Topic Report – assessing the impact of regenerative agriculture in New Zealand. https://ourlandandwater.nz/regenag https://www.landcareresearch.co.nz/publications/regenag
- 56. Harmsworth G, and Roskruge N. 2014. Indigenous māori values, perspectives, and knowledge of soils in Aotearoa-New Zealand: B. māori use and knowledge of soils over time. *Matauranga and Soils*. Lincoln, New Zealand: Landcare Research NZ Ltd.
- 57. Harvey F. 2019. Can we ditch intensive farming and still feed the world? *Available at https://<u>www.theguardian.com/news/2019/jan/28/can-we-ditch-intensive-farming-and-still-feed-the-world* (accessed 19 December 2019).</u>
- 58. Heiberger R, and Robbins N. 2014. Design of diverging stacked bar charts for likert scales and other applications. *2014* 57:32. 10.18637/jss.v057.i05
- 59. Hickford J. 2020. Setting the scene. *AgScience*.3.
- 60. Hobbs RJ, Arico S, Aronson J, Baron JS, Bridgewater P, Cramer VA, Epstein PR, Ewel JJ, Klink CA, Lugo AE, Norton D, Ojima D, Richardson DM, Sanderson EW, Valladares F, Vilà M, Zamora R, and Zobel M. 2006. Novel ecosystems: theoretical and management aspects of the new ecological world order. *Global Ecology and Biogeography* 15:1-7. 10.1111/j.1466-822X.2006.00212.x
- 61. Huambachano M. 2020. Indigenous good living philosophies and sustainable food systems in Aotearoa New Zealand and Peru. In: Duncan J, Carolan M, and Wiskerke JSC, eds. *Routledge handbook of sustainable and regenerative food systems*. Routledge, 478.
- 62. Hutchings J. 2015. *Te mahi māra hua parakore: A Māori food sovereignty handbook*. Ōtaki, Aotearoa New Zealand: Te Tākupu, Te Wānanga o Raukawa. https://jessicahutchings.org/newbook-a-maori-soil-sovereignty-and-wellbeing-handbook/
- 63. Hutchings J, Smith J, Roskruge N, Severne C, Mika J, and Panoho J. 2017. Enhancing māori agribusiness through kaitiakitanga tools. Wellington, New Zealand: Landcare Research NZ Ltd. https://ourlandandwater.nz/resources/think-pieces/#vision-matauranga-think-piece
- Hutchings J, Smith J, Roskruge N, Severne C, Mika J, and Panoho J. 2017. Enhancing māori agribusiness through kaitiakitanga tools. A report for the Our Land and Water, National Science Challenge. Wellington, New Zealand: Landcare Research NZ Ltd. p 21. https://www.researchgate.net/publication/323227912_Enhancing_Maori_agribusiness_through_k aitiakitanga_tools
- 65. Hutchings J, Smith J, Taura Y, Harmsworth G, and Awatere S. 2020. Storying Kaitiakitanga. Exploring Kaupapa Māori land and water food stories. *MAI Journal* 9:183-194. https://www.journal.mai.ac.nz/content/storying-kaitiakitanga-exploring-kaupapa-m%C4%81oriland-and-water-food-stories
- 66. Hutchings J, Tipene P, Carney G, Greensill A, Skelton P, and Baker M. 2012. Hua Parakore. An indigenous food sovereignty initiative and hallmark of excellence for food and product production. *MAI Journal* 1:131-145. <u>http://www.journal.mai.ac.nz/content/hua-parakore-indigenous-food-sovereignty-initiative-and-hallmark-excellence-food-and-product</u>
- 67. Innes J, Kelly D, McC. Overton J, and Gillies C. 2010. Predation and other factors currently limiting New Zealand forest birds. *New Zealand Journal of Ecology* 34:86-114 https://newzealandecology.org/nzje/2911

- 68. Iri PB, Ikenn CM, Kepa M, Williams BPM, and Shepherd G. 2020. Whakaora ngā whenua whāma -Utilising mātauranga Māori and Western science to protect and restore the soil on rural farms in Te Tai Tokerau. Wellington, New Zealand: New Zealand National Commission for UNESCO. p 76. 10.13140/RG.2.2.23514.16329
- 69. Jahn T, Bergmann M, and Keil F. 2012. Transdisciplinarity: Between mainstreaming and marginalization. *Ecological Economics* 79:1-10. 10.1016/j.ecolecon.2012.04.017
- 70. Jakoby O, Quaas MF, Baumgärtner S, and Frank K. 2015. Adapting livestock management to spatio-temporal heterogeneity in semi-arid rangelands. *Journal of Environmental Management* 162:179-189. 10.1016/j.jenvman.2015.07.047
- 71. Jakoby O, Quaas MF, Müller B, Baumgärtner S, and Frank K. 2014. How do individual farmers' objectives influence the evaluation of rangeland management strategies under a variable climate? *Journal of Applied Ecology* 51:483-493. 10.1111/1365-2664.12216
- 72. Jones C. 2008. Liquid carbon pathway. *Australian Farm Journal* 338:15-17.
- 73. Kassam A, Friedrich T, and Derpsch R. 2019. Global spread of Conservation Agriculture. *International Journal of Environmental Studies* 76:29-51. 10.1080/00207233.2018.1494927
- 74. Kawharu M. 2002. *Whenua. Managing our resources*. Auckland, New Zealand: Reed Books.
- 75. Kingi T. 2008. Māori landownership and land management in New Zealand. Reconciling customary ownership and development. *Making Land Work (2)*. Canberra, Australia: Australian Agency for International Development, 129 152.
- 76. Kingi TT. 2013. Tribal partnerships and the development of developing ancestral Maori land. *Pacific-Asia Partnerships in resource development*. Madang,Papua New Guinea: Pacific-Asia Partnerships in resource development.
- 77. Kirschbaum MUF, Moinet GYK, Hedley CB, Beare MH, and McNally SR. 2018. Are soil carbon stocks controlled by a soil's capacity to protect carbon from decomposition? In: Currie LD, and Christensen CL, eds. *Farm Environment Planning Science, Policy and Practice*. Palmerston North, New Zealand: Fertilizer and Lime Research Centre, Massey Universit, 7.
- 78. Kirschbaum MUF, Moinet GYK, Hedley CB, Beare MH, and McNally SR. 2020. A conceptual model of carbon stabilisation based on patterns observed in different soils. *Soil Biology and Biochemistry* 141:107683. 10.1016/j.soilbio.2019.107683
- 79. Klerkx L, and Begemann S. 2020. Supporting food systems transformation: The what, why, who, where and how of mission-oriented agricultural innovation systems. *Agricultural Systems* 184:102901. 10.1016/j.agsy.2020.102901
- 80. Knapp CN, Reid RS, Fernández-Giménez ME, Klein JA, and Galvin KA. 2019. Placing transdisciplinarity in context: A review of approaches to connect scholars, society and action. *Sustainability* 11:4899. 10.3390/su11184899
- Kravchenko AN, Guber AK, Razavi BS, Koestel J, Quigley MY, Robertson GP, and Kuzyakov Y.
 2019. Microbial spatial footprint as a driver of soil carbon stabilization. *Nature Communications* 10:1-10. 10.1038/s41467-019-11057-4
- 82. LaCanne CE, and Lundgren JG. 2018. Regenerative agriculture: merging farming and natural resource conservation profitably. *PeerJ* 6:e4428-e4428. 10.7717/peerj.4428
- 83. Lal R. 2018. Digging deeper: A holistic perspective of factors affecting soil organic carbon sequestration in agroecosystems. *Global Change Biology* 24:3285-3301. 10.1111/gcb.14054
- Lang DJ, Wiek A, Bergmann M, Stauffacher M, Martens P, Moll P, Swilling M, and Thomas CJ.
 2012. Transdisciplinary research in sustainability science: practice, principles, and challenges. Sustainability Science 7:25-43. 10.1007/s11625-011-0149-x
- 85. Lang S. 2016. Community-centric innovation and the regenerative farming frontier. Wellington, New Zealand: Nuffield New Zealand. p 44.
 - http://nuffieldinternational.org/live/Report/NZ/2016/sam-lang
- 86. Lang S. 2021. Regenerative principles applied in New Zealand. Topic Report assessing the impact of regenerative agriculture in New Zealand. https://ourlandandwater.nz/regenag https://www.landcareresearch.co.nz/publications/regenag
- 87. Lange M, Eisenhauer N, Sierra CA, Bessler H, Engels C, Griffiths RI, Mellado-Vázquez PG, Malik AA, Roy J, Scheu S, Steinbeiss S, Thomson BC, Trumbore SE, and Gleixner G. 2015. Plant diversity

increases soil microbial activity and soil carbon storage. *Nature Communications* 6:6707. 10.1038/ncomms7707

- Larned ST, Snelder T, Unwin MJ, and McBride GB. 2016. Water quality in New Zealand rivers: current state and trends. *New Zealand Journal of Marine and Freshwater Research* 50:389-417. 10.1080/00288330.2016.1150309
- 89. Laubach J, Mudge P, McNally S, Roudier P, and Grelet GA. 2021. Approaches to assess the potential of regenerative agriculture for reducing greenhouse gases in the atmosphere. Topic Report assessing the impact of regenerative agriculture in New Zealand.
- https://ourlandandwater.nz/regenag https://www.landcareresearch.co.nz/publications/regenag
 Lavorel S. 2021. Ecosystem-based solutions for climate change adaptation in rural landscapes of New Zealand. Topic Report – assessing the impact of regenerative agriculture in New Zealand. *In review.* https://ourlandandwater.nz/regenag
 - https://www.landcareresearch.co.nz/publications/regenag
- 91. Le Heron E, Burns E, Lang S, Kirk N, Grelet GA, Jones J, Good H, Vernon J, and Horrocks A. 2021. Research and knowledge needs analysis by stakeholder / profession types. Topic Report – assessing the impact of regenerative agriculture in New Zealand. *In review.* https://ourlandandwater.nz/regenag https://www.landcareresearch.co.nz/publications/regenag
- 92. Ledgard SF, Falconer SJ, Abercrombie R, Philip G, and Hill JP. 2020. Temporal, spatial, and management variability in the carbon footprint of New Zealand milk. *Journal of Dairy Science* 103:1031-1046. 10.3168/jds.2019-17182
- 93. Ledgard SF, Lieffering M, Coup D, and O'Brien B. 2011. Carbon footprinting of New Zealand lamb from the perspective of an exporting nation. *Animal Frontiers* 1:40-45. 10.2527/af.2011-0010
- 94. Lee M, and Johnston N. 2020. Webinar discussion: What regenerative farming could mean for New Zealand in a global perspective. *Available at https://beeflambnz.com/news-views/webinar-discussion-what-regenerative-farming-could-mean-new-zealand-global-perspective* (accessed 18 February 2020).
- 95. Letica S. 2021. A perspective on Te Ao Māori and regenerative agriculture Tangata ahu whenua: nurturing our landscapes. Topic Report assessing the impact of regenerative agriculture in New Zealand. https://ourlandandwater.nz/regenag https://www.landcareresearch.co.nz/publications/regenag
- 96. Likert R. 1932. A technique for the measurement of attitudes. *Archives of Psychology* 22:55-55. https://psycnet.apa.org/record/1933-01885-001
- 97. Lister C. 2021. Food quality & safety in the context of regenerative agriculture. Topic Report assessing the impact of regenerative agriculture in New Zealand. *In review.* https://ourlandandwater.nz/regenag https://www.landcareresearch.co.nz/publications/regenag
- 98. Loker A, and Francis C. 2020. Urban food sovereignty: urgent need for agroecology and systems thinking in a post-COVID-19 future. *Agroecology and Sustainable Food Systems* 44:1118-1123. 10.1080/21683565.2020.1775752
- Lynn I, Manderson A, Page M, Harmsworth G, Eyles G, Douglas G, Mackay A, and Newsome P.
 2009. Land use capability survey handbook : a New Zealand handbook for the classification of land. AgResearch, Landcare Research New Zealand, Institute of Geological and Nuclear Sciences.
 10.7931/DL1MG6
- 100. Manaaki Whenua. 2020. SoilsPortal. *Available at https://soils.landcareresearch.co.nz/* (accessed 19 December 2020).
- 101. Manning M. 2020. Regenerative Agriculture: insight or soundbite? *Available at https://www.ravensdown.co.nz/expertise/regenerative-agriculture-insight-or-soundbite* (accessed 19 December 2020).
- Manning P, van der Plas F, Soliveres S, Allan E, Maestre FT, Mace G, Whittingham MJ, and Fischer M. 2018. Redefining ecosystem multifunctionality. *Nature Ecology & Evolution* 2:427-436.
 10.1038/s41559-017-0461-7

- 103. Martin R, Müller B, Linstädter A, and Frank K. 2014. How much climate change can pastoral livelihoods tolerate? Modelling rangeland use and evaluating risk. *Global Environmental Change* 24:183-192. 10.1016/j.gloenvcha.2013.09.009
- 104. Massy C. 2017. *Call of the reed warbler : A new agriculture a new earth*. St Lucia, Queesland, Australia: University of Queensland Press.
- 105. Masters N. 2019. *For the Love of Soil: Strategies to Regenerate Our Food Production Systems*. Bowker. https://www.integritysoils.co.nz/product/for-the-love-of-soil/
- 106. McGlone MS. 2006. Becoming New Zealanders: Immigration and the Formation of the Biota. In: Allen RB, and Lee WG, eds. *Biological Invasions in New Zealand*. Berlin, Heidelberg: Springer Berlin Heidelberg, 17-32. 10.1007/3-540-30023-6_2
- 107. McNally SR, Beare MH, Curtin D, Meenken ED, Kelliher FM, Calvelo Pereira R, Shen Q, and Baldock J. 2017. Soil carbon sequestration potential of permanent pasture and continuous cropping soils in New Zealand. *Global Change Biology* 23:4544-4555. 10.1111/gcb.13720
- 108. McNeill SJE, Golubiewski N, and Barringer J. 2014. Development and calibration of a soil carbon inventory model for New Zealand. *Soil Research* 52:789-804. 10.1071/SR14020
- 109. Mead HM. 2003. Mātauranga Māori: Knowledge. *Tikanga Māori: Living by Māori values*. Wellington, New Zealand: Huia Publishers, 305 321.
- 110. Merfield CN. 2019. An analysis and overview of regenerative agriculture. The BHU Future Farming Centre. p 20.
- 111. Merfield CN. 2021. An introduction and guide to the 'alternative agricultures': an enquiry into values. Topic Report assessing the impact of regenerative agriculture in New Zealand. https://ourlandandwater.nz/regenag https://www.landcareresearch.co.nz/publications/regenag
- 112. MfE. 2016. Climate Change Projections for New Zealand Snapshot. Wellington, New Zealand: Ministry for the Environment. p 6. https://www.mfe.govt.nz/publications/climatechange/climate-change-projections-new-zealand-snapshot
- 113. MfE. 2020. Looking after water on the land. *Available at https://<u>www.mfe.govt.nz/fresh-</u> <u>water/we-all-have-role-play/land</u> (accessed 19 December 2020).*
- 114. Miltner A, Bombach P, Schmidt-Brücken B, and Kästner M. 2012. SOM genesis: microbial biomass as a significant source. *Biogeochemistry* 111:41-55. 10.1007/s10533-011-9658-z
- 115. Minasny B, Malone BP, McBratney AB, Angers DA, Arrouays D, Chambers A, Chaplot V, Chen Z-S, Cheng K, Das BS, Field DJ, Gimona A, Hedley CB, Hong SY, Mandal B, Marchant BP, Martin M, McConkey BG, Mulder VL, O'Rourke S, Richer-de-Forges AC, Odeh I, Padarian J, Paustian K, Pan G, Poggio L, Savin I, Stolbovoy V, Stockmann U, Sulaeman Y, Tsui C-C, Vågen T-G, van Wesemael B, and Winowiecki L. 2017. Soil carbon 4 per mille. *Geoderma* 292:59-86.
- 116. Minasny B, and McBratney AB. 2018. Limited effect of organic matter on soil available water capacity. *European Journal of Soil Science* 69:39-47. 10.1111/ejss.12475
- 117. Ministry for the Environment, and Stats NZ. 2018. New Zealand's Environmental Reporting Series: Our land 2018. Wellington: Ministry for the Environment and Stats NZ. p 134.
- 118. Ministry for the Environment, and Stats NZ. 2020. New Zealand's environmental reporting series: Our freshwater 2020. Wellington, New Zealand: Ministry for the Environment and Stats NZ. p 94.
- 119. Ministry for the Environment & Stats NZ. 2019. *New Zealand's Environmental Reporting Series: Environment Aotearoa 2019.* Wellington, New Zealand: Ministry for the Environment & Stats NZ.
- 120. Mitchell C, Cordell D, and Fam D. 2015. Beginning at the end: The outcome spaces framework to guide purposive transdisciplinary research. *Futures* 65:86-96. 10.1016/j.futures.2014.10.007
- 121. Morvan X, Verbeke L, Laratte S, and Schneider AR. 2018. Impact of recent conversion to organic farming on physical properties and their consequences on runoff, erosion and crusting in a silty soil. *CATENA* 165:398-407. 10.1016/j.catena.2018.02.024
- 122. Moyer J, Smith A, Hayden Y, and Rui J. 2020. Regenerative agriculture and the soil carbon solution. Kutztown, PA, USA: Rodale Institute. p 21. https://rodaleinstitute.org/wp-content/uploads/Rodale-Soil-Carbon-White-Paper_v11-compressed.pdf
- 123. Mudge PL. 2019. A national soil carbon monitoring system for agricultural land in New Zealand. Soil Horizons Newsletter. https://www.landcareresearch.co.nz/publications/soil-horizons/soilhorizons-articles/national-soil-carbon-monitoring-system-for-agricultural-land/

- 124. Newig J, Voß J-P, and Monstadt J. 2007. Editorial: Governance for Sustainable Development in the Face of Ambivalence, Uncertainty and Distributed Power: an Introduction. *Journal of Environmental Policy & Planning* 9:185-192. 10.1080/15239080701622832
- 125. Newton P, Civita N, Frankel-Goldwater L, Bartel K, and Johns C. 2020. What is regenerative agriculture? A review of scholar and practitioner definitions based on processes and outcomes. *Frontiers in Sustainable Food Systems* 4. 10.3389/fsufs.2020.577723
- 126. Norton D. 2021. Native biodiversity and regenerative agriculture in New Zealand. Topic Report assessing the impact of regenerative agriculture in New Zealand. https://ourlandandwater.nz/regenag https://www.landcareresearch.co.nz/publications/regenag
- 127. Norton D, and Reid N. 2013. Nature and Farming : Sustaining Native Biodiversity in Agricultural Landscapes. Melbourne, Australia: CSIRO Publishings. https://www.publish.csiro.au/book/6713/
- 128. Norton DA, Suryaningrum F, Buckley HL, Case BS, Cochrane CH, Forbes AS, and Harcombe M. 2020. Achieving win-win outcomes for pastoral farming and biodiversity conservation in New Zealand. *New Zealand Journal of Ecology* 44:3408. dx.doi.org/10.20417/nzjecol.44.15
- 129. OECD. 2017. *OECD Environmental Performance Reviews: New Zealand 2017.* Paris, France: Organisation for Economic Co-operation and Development. https://www.oecd.org/newzealand/oecd-environmental-performance-reviews-new-zealand-2017-9789264268203-en.htm
- 130. OECD. 2019. Well-being: performance, measurement and policy innovations. *OECD Economic Surveys: New Zealand 2019*. Paris, France: Organisation for Economic Co-operation and Development. https://www.oecd-ilibrary.org/sites/ce83f914en/index.html?itemId=/content/component/ce83f914-en
- 131. Oldfield EE, Bradford MA, and Wood SA. 2019. Global meta-analysis of the relationship between soil organic matter and crop yields. *SOIL* 5:15-32. 10.5194/soil-5-15-2019
- 132. Park J-Y, Ale S, and Teague WR. 2017. Simulated water quality effects of alternate grazing management practices at the ranch and watershed scales. *Ecological Modelling* 360:1-13. 10.1016/j.ecolmodel.2017.06.019
- 133. Parker WJ, Shadbolt NM, and Gray DI. 1997. Strategic planning in grassland farming: Principles and applications. *Proceedings of the New Zealand Grassland Association* 59:191–197. https://www.grassland.org.nz/publications/nzgrassland_publication_2696.pdf
- Paustian K, Chenu C, Conant R, Cotrufo F, Lal R, Smith P, and Soussana J-F. 2020. Climate mitigation potential of regenerative agriculture is significant! https://static1.squarespace.com/static/5c3780907c9327dc2a2e8c64/t/5ee0ed849bd3430a15121 b12/1591799173373/Regen+Ag+pdf+061020.pdf
- 135. Paustian K, Collier S, Baldock J, Burgess R, Creque J, DeLonge M, Dungait J, Ellert B, Frank S, Goddard T, Govaerts B, Grundy M, Henning M, Izaurralde RC, Madaras M, McConkey B, Porzig E, Rice C, Searle R, Seavy N, Skalsky R, Mulhern W, and Jahn M. 2019. Quantifying carbon for agricultural soil management: from the current status toward a global soil information system. *Carbon Management* 10:567-587. 10.1080/17583004.2019.1633231
- 136. PCE. 2013. Water quality in New Zealand: Land use and nutrient pollution Wellington: Parliamentary Commissioner for the Environment. p 82.
- 137. PCE. 2020. A review of the funding and prioritisation of environmental research in New Zealand. Wellingston, New Zealand: Parliamentary Commissioner for the Environment. p 100. https://www.pce.parliament.nz/media/197077/report-environmental-research-funding-reviewpdf-82mb.pdf
- 138. Perry GLW, Wilmshurst JM, and McGlone MS. 2014. Ecology and long-term history of fire in New Zealand. *New Zealand Journal of Ecology* 38:157-176. https://newzealandecology.org/nzje/3198
- 139. Pohl C, and Hirsch Hadorn G. 2008. Methodological challenges of transdisciplinary research. *Natures Sciences Sociétés* 16:111-121. 10.1051/nss:2008035
- 140. Polk M. 2014. Achieving the promise of transdisciplinarity: a critical exploration of the relationship between transdisciplinary research and societal problem solving. *Sustainability Science* 9:439-451. 10.1007/s11625-014-0247-7

- 141. Popa F, Guillermin M, and Dedeurwaerdere T. 2015. A pragmatist approach to transdisciplinarity in sustainability research: From complex systems theory to reflexive science. *Futures* 65:45-56. 10.1016/j.futures.2014.02.002
- 142. Proudfoot I. 2019. New Zealand's primary sector exports reach a record \$46.4 billion. *Available at https://home.kpmg/nz/en/home/insights/2019/09/field-notes-updates-primary-exports.html* (accessed 19 December 2020).
- 143. Pure Advantage. 2020. Our regenerative future. *Available at* https://pureadvantage.org/ourregenerativefuturecampaign/ (accessed 19 December 2020).
- 144. Rawls WJ, Pachepsky YA, Ritchie JC, Sobecki TM, and Bloodworth H. 2003. Effect of soil organic carbon on soil water retention. *Geoderma* 116:61-76. 10.1016/S0016-7061(03)00094-6
- 145. Reckinger R. 2018. Social change for sustainable localised food sovereignty: Convergence between prosumers and ethical entrepreneurs. *Sociologica del Lavoro* 152:174-192. 10.3280/SL2018-152010
- 146. Rowarth JS. 2020. Is regenerative agriculture really the way forward? Available at https://www.nzherald.co.nz/the-country/news/dr-jacqueline-rowarth-is-regenerativeagriculture-really-the-way-forward/W2S7AX5QZU64CJTFZYAWG4LPUA/ (accessed 19 December 2020).
- 147. Saunders C, Good H, Garland C, Saunders J, Driver T, Tait P, and Perley C. 2021. Assessing the economics of regenerative agriculture and the marketability of RA produce. Topic Report assessing the impact of regenerative agriculture in New Zealand. *In review.* https://ourlandandwater.nz/regenag https://www.landcareresearch.co.nz/publications/regenag
- 148. Savory A. 1983. The Savory grazing method or holistic resource management. *Rangelands* 5:155-159. https://journals.uair.arizona.edu/index.php/rangelands/article/view/11813/11086
- Schipper LA, Mudge PL, Kirschbaum MUF, Hedley CB, Golubiewski NE, Smaill SJ, and Kelliher FM.
 2017. A review of soil carbon change in New Zealand's grazed grasslands. New Zealand Journal of Agricultural Research 60:93-118. 10.1080/00288233.2017.1284134
- 150. Schon N, Donovan M, King W, Gregorini P, Dynes R, and Selbie D. 2021. Quantifying productivity of regenerative farming systems. Topic Report assessing the impact of regenerative agriculture in New Zealand. *In review*. https://ourlandandwater.nz/regenag https://www.landcareresearch.co.nz/publications/regenag
- 151. Schon N, Fraser T, Masters N, Stevenson B, Cavanagh J, Harmsworth G, and Grelet GA. 2021. Soil health in the context of regenerative agriculture. Topic Report assessing the impact of regenerative agriculture in New Zealand. https://ourlandandwater.nz/regenag https://www.landcareresearch.co.nz/publications/regenag
- 152. Schreefel L, Schulte RPO, de Boer IJM, Schrijver AP, and van Zanten HHE. 2020. Regenerative agriculture the soil is the base. *Global Food Security* 26:100404. 10.1016/j.gfs.2020.100404
- Siegfried A. 2020. What is Regen Ag and why is it big for NZ? *Available at* https://www.newsroom.co.nz/alina-siegfried-good-bad-opportunity (accessed 19 December 2020).
- 154. Six J, Conant RT, Paul EA, and Paustian K. 2002. Stabilization mechanisms of soil organic matter: Implications for C-saturation of soils. *Plant and Soil* 241:155-176. 10.1023/A:1016125726789
- 155. Sokol NW, Kuebbing SE, Karlsen-Ayala E, and Bradford MA. 2019. Evidence for the primacy of living root inputs, not root or shoot litter, in forming soil organic carbon. *New Phytologist* 221:233-246. 10.1111/nph.15361
- Sollins P, and Gregg JW. 2017. Soil organic matter accumulation in relation to changing soil volume, mass, and structure: Concepts and calculations. *Geoderma* 301:60-71. 10.1016/j.geoderma.2017.04.013
- 157. Spohn M, Klaus K, Wanek W, and Richter A. 2016. Microbial carbon use efficiency and biomass turnover times depending on soil depth Implications for carbon cycling. *Soil Biology and Biochemistry* 96:74-81. 10.1016/j.soilbio.2016.01.016
- 158. Stanley PL, Rowntree JE, Beede DK, DeLonge MS, and Hamm MW. 2018. Impacts of soil carbon sequestration on life cycle greenhouse gas emissions in Midwestern USA beef finishing systems. *Agricultural Systems* 162:249-258. 10.1016/j.agsy.2018.02.003

- 159. Statista Inc. 2020. Global No.1 business data platform: Insights and facts across 170 industries and 150+ countries. *Available at https://www.statista.com/* (accessed 19 December 2020).
- Stats NZ. 2020. Which industries contributed to New Zealand's GDP? *Available at* https://www.stats.govt.nz/tools/which-industries-contributed-to-new-zealands-gdp (accessed 19 December 2020).
- 161. Swallow A. 2020. Regenerative Ag: Crisis? What crisis? *Available at* https://nzfarmlife.co.nz/regenerative-ag-crisis-what-crisis/ (accessed 19 December 2020).
- 162. Swinburn B. 2019. Power Dynamics in 21st-Century Food Systems. *Nutrients* 11:2544. 10.3390/nu11102544
- 163. Tait P, Saunders C, Dalziel P, Rutherford P, Driver T, and Guenther M. 2021. Regenerative Agriculture: Knowledge, perceptions, and product preferences in the United Kingdom and California, USA. AERU Technical Report, prepared for the Unlocking Export Prosperity research programme. Lincoln, New Zealand: Agribusiness and Economics Research Unit (AERU), Lincoln University.
- 164. Tait PR, Saunders CM, Miller SA, Rutherford P, Greer G, and Abell WL. 2017. Assessing New Zealand public preferences for native biodiversity outcomes across habitat types: A choice experiment approach incorporating habitat engagement. Research Report No. 345. Agribusiness and Economics Research Unit (AERU), Lincoln University. https://researcharchive.lincoln.ac.nz/handle/10182/11970
- 165. Te Whare Wananga o Awanuiārangi. 2020. Certificate Programmes. *Available at https://www.wananga.ac.nz/study/certificates/* (accessed October 2020).
- 166. Teague R, and Barnes M. 2017. Grazing management that regenerates ecosystem function and grazingland livelihoods. *African Journal of Range & Forage Science* 34:77-86. 10.2989/10220119.2017.1334706
- 167. Teague R, and Kreuter U. 2020. Managing grazing to restore soil health, ecosystem function, and ecosystem services. *Frontiers in Sustainable Food Systems* 4. 10.3389/fsufs.2020.534187
- 168. Teague R, Provenza F, Kreuter U, Steffens T, and Barnes M. 2013. Multi-paddock grazing on rangelands: Why the perceptual dichotomy between research results and rancher experience? *Journal of Environmental Management* 128:699-717. 10.1016/j.jenvman.2013.05.064
- 169. Teague WR. 2015. Toward restoration of ecosystem function and livelihoods on grazed agroecosystems. *Crop Science* 55:2550-2556. 10.2135/cropsci2015.06.0372
- 170. Terra Genesis International. 2016. Regenerative agriculture: A definition.
- 171. Turner JA, Klerkx L, Rijswijk K, Williams T, and Barnard T. 2016. Systemic problems affecting coinnovation in the New Zealand Agricultural Innovation System: Identification of blocking mechanisms and underlying institutional logics. *NJAS - Wageningen Journal of Life Sciences* 76:99-112. 10.1016/j.njas.2015.12.001
- 172. Underhill J. 2017. NZ dairy sector unveils plans to restore reputation dented by dirty waterways, farm emissions. *Available at https://www.nbr.co.nz/article/nz-dairy-sector-unveils-plans-restore-reputation-dented-dirty-waterways-farm-emissions-b* (accessed 19 December 2020).
- UNEP. 2020. Hungry for change: the global food system. *Available at* https://www.unenvironment.org/news-and-stories/story/hungry-change-global-food-system (accessed 19 December 2020).
- 174. Vaidya GS, Rillig MC, and Wallander H. 2011. The role of glomalin in soil erosion. *Scientific World* 9:82-85. 10.3126/sw.v9i9.5524
- 175. van Kerkhoff L. 2014. Developing integrative research for sustainability science through a complexity principles-based approach. *Sustainability Science* 9:143-155. 10.1007/s11625-013-0203-y
- 176. Wakatū Incorporation. 2020. Whenua ora strategy 2020-2040. Nelson, New Zealand: Wakatū Incorporation. p 8. https://www.wakatu.org/s/Whenua-Ora-Strategy-2020-2040.pdf
- 177. Wang G, Sheng L, Zhao D, Sheng J, Wang X, and Liao H. 2016. Allocation of nitrogen and carbon is regulated by nodulation and mycorrhizal networks in soybean/maize intercropping system. *Frontiers in Plant Science* 7. 10.3389/fpls.2016.01901

- 178. Webb P, Benton TG, Beddington J, Flynn D, Kelly NM, and Thomas SM. 2020. The urgency of food system transformation is now irrefutable. *Nature Food* 1:584-585. 10.1038/s43016-020-00161-0
- 179. Weisser WW, Roscher C, Meyer ST, Ebeling A, Luo G, Allan E, Beßler H, Barnard RL, Buchmann N, Buscot F, Engels C, Fischer C, Fischer M, Gessler A, Gleixner G, Halle S, Hildebrandt A, Hillebrand H, de Kroon H, Lange M, Leimer S, Le Roux X, Milcu A, Mommer L, Niklaus PA, Oelmann Y, Proulx R, Roy J, Scherber C, Scherer-Lorenzen M, Scheu S, Tscharntke T, Wachendorf M, Wagg C, Weigelt A, Wilcke W, Wirth C, Schulze E-D, Schmid B, and Eisenhauer N. 2017. Biodiversity effects on ecosystem functioning in a 15-year grassland experiment: Patterns, mechanisms, and open questions. *Basic and Applied Ecology* 23:1-73. 10.1016/j.baae.2017.06.002
- 180. Williams JL. 2013. Lex Aotearoa: An heroic attempt to map the Māori dimension in modern New Zealand law. *Waikato Law Review* 21:1-34.
- 181. Woodford K. 2020. Agricultural GDP catches well under one quarter of the agribusiness system. As such it fails to capture the importance of agribusiness to the economy. *Available at https://www.interest.co.nz/rural-news/102105/agricultural-gdp-catches-well-under-one-quarter-agribusiness-system-such-it-fails* (accessed 19 December 2020).
- 182. Woolley J-M, Eager C, Jozaei J, Paul V, Paulik R, Pearce P, Sood A, Stuart S, Vincent A, Wadhwa S, and Zammit C. 2020. Climate change projections and impacts for Tairāwhiti and Hawke's Bay: Prepared for Envirolink, Gisborne District Council and Hawke's Bay Regional Council. Auckland, New Zealand: National Institute of Water & Atmospheric Research Ltd (NIWA). p 248.
- 183. Zheng W, Morris EK, Lehmann A, and Rillig MC. 2016. Interplay of soil water repellency, soil aggregation and organic carbon. A meta-analysis. *Geoderma* 283:39-47. j.geoderma.2016.07.025
- 184. Zhu X, Jackson RD, DeLucia EH, Tiedje JM, and Liang C. 2020. The soil microbial carbon pump: From conceptual insights to empirical assessments. *Global Change Biology* 26:6032-6039. 10.1111/gcb.15319

7 Appendix 1: Te Reo Māori glossary

Te Reo	English		
Hua parakore	A produce / product of pure state, uncontaminated, having no		
	impurities		
Kai māra	Gardens, gardening, cultivation		
	Kai māra – is the agent who gardens, cultivates		
Manaakitanga	Practice or action of hospitality, generosity, care, support		
	Manaaki is to host, care for, support		
Kaitiaki	Kaitiaki is the agent or custodian who holds specific knowledge and		
	skills for the care and benefit of a resource		
Kaitiakitanga	Guardianship through whakapapa and rangatiratanga, environmental		
	responsibility		
Kaupapa Māori	Māori led research using Māori values, principles, and methods		
Kawa	Cultural protocol or custom at local level, ceremony		
Mana	Prestige, authority, control, energy		
Mātauranga	Māori knowledge, system of knowledge		
Rangatira	Chiefly status, revered, leader		
Tangata	People, human beings		
Tangata whenua	People of a place, location, belonging to the land		
Te ao Māori	The Māori world, world view, Māori beliefs		
Te ao mārama	Enlightenment, understanding		
Te waka kai ora	A national Māori collective of organic practitioners and experts		
Tikanga	Correct procedure, cultural practice, custom, values		
Tohunga	Specialist, expert		
Whakapapa	Genealogy, ancestral lineage, layers		
Whakamana	The action of giving prestige, respect, and authority		
Whenua	Land, placenta, landscape		